



# ASSET SERVICES SIGMA- AGENT PERFORMANCE REPORT

August 2023

### **Executive Summary**

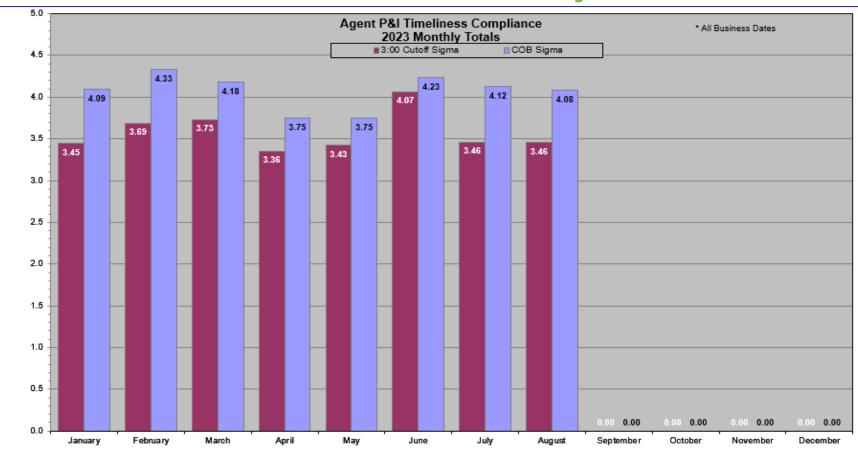
This report highlights the August 2023 performance of the top agents vs. industry targets. This report focuses on the following metrics:

Principal and Interest payment timeliness compliance - percentage of funds received from agents at cut-off (3:00pm ET) and at close of business (6:00pm ET), relative to the total dollars paid for the month. The Agent sigma performance for August 2023 was  $3.46\sigma$  (97.49)%. This month's performance is below the target of  $3.67\sigma$  (98.50)%.

Principal and Interest allocations on payable date - percentage of allocated dollars and CUSIPS, relative to the total expected dollars and CUSIPs allocated. The Agent sigma performance for August 2023 was  $3.73\sigma$  (98.72)%. This month's performance is below the target of  $3.83\sigma$  (99.00%).

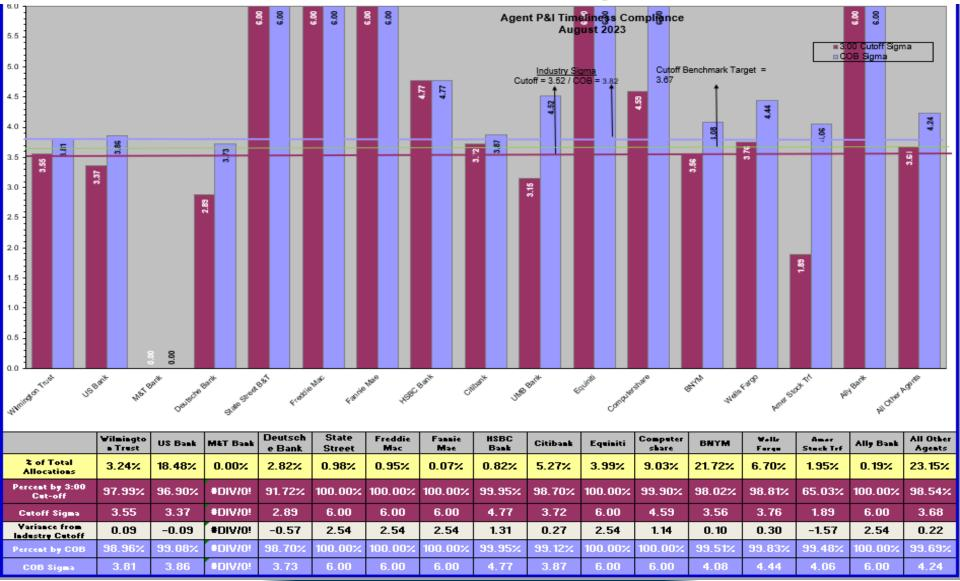
Please visit DTCC's web-site http://dtcc.com/asset-services/asset-services-performance-metrics.aspx for more detailed metric definitions and agent trend charts.

### **P&I Allocations Monthly Trend**

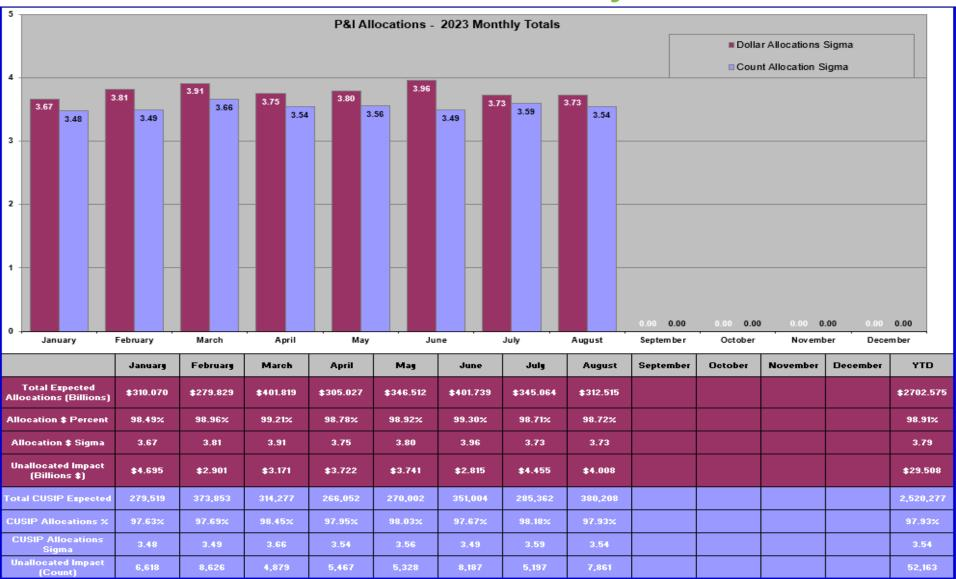


	January	February	March	April	May	June	July	August	September	October	November	December	YTD
Percent by 3:00 Cut-off	97.42%	98.58%	98.72%	96.83%	97.31%	99.49%	97.53%	97.49%					97.98%
Cutoff Sigma	3.45	3.69	3.73	3.36	3.43	4.07	3.46	3.46					3.55
Percent by COB	99.53%	99.77%	99.63%	98.77%	98.77%	99.69%	99.57%	99.51%					99.41%
COB Sigma	4.09	4.33	4.18	3.75	3.75	4.23	4.12	4.08					4.02

# **P&I Timeliness Compliance – Agent Performance**



# **P&I Allocations Monthly Trend**



# **P&I Allocations – Agent Performance**

