

Securing Today. Shaping Tomorrow.™



Asset Services Sigma- Agent Performance Report

December 2019 Data

Executive Summary

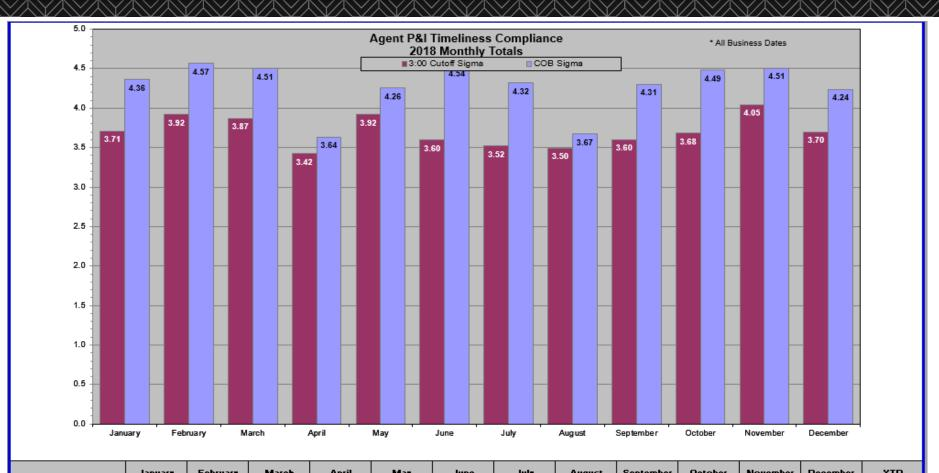
This report highlights the December 2019 performance of the top agents vs. industry targets. This report focuses on the following metrics:

Principal and Interest payment timeliness compliance - percentage of funds received from agents at cut-off (3:00pm ET) and at close of business (6:00pm ET), relative to the total dollars paid for the month. The Agent sigma performance for December 2019 was 3.70 σ 98.61%. This month's performance is above the target of 3.67 σ (98.50)%.

Principal and Interest allocations on payable date - percentage of allocated dollars and CUSIPS, relative to the total expected dollars and CUSIPs allocated. The Agent sigma performance for December 2019 was 3.79σ 98.91%. This month's performance is below the target of 3.83σ (99.00%).

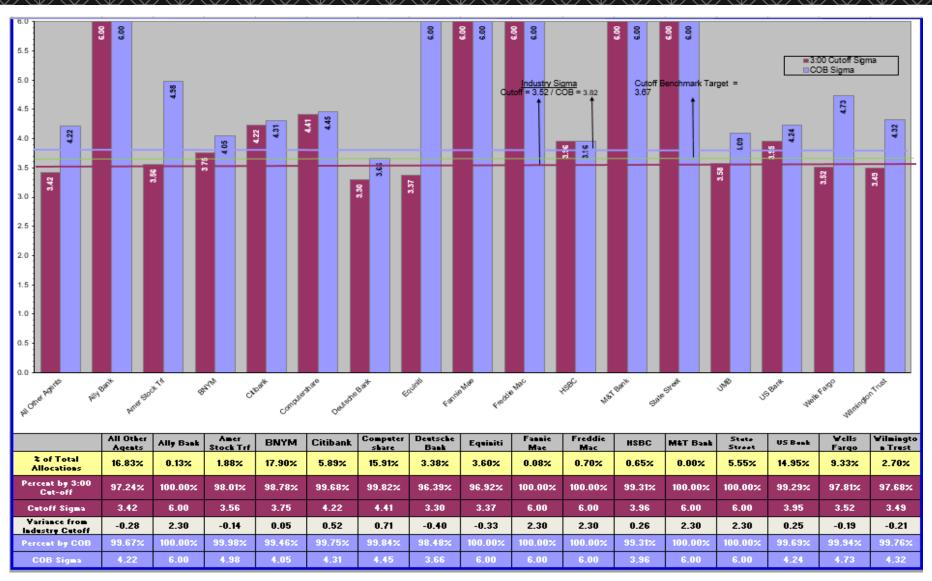
Please visit DTCC's web-site http://dtcc.com/asset-services/asset-services-performancemetrics.aspx for more detailed metric definitions and agent trend charts.

P&I Allocations Monthly Trend



	January	February	March	April	May	June	July	August	September	October	November	December	ΥТD
Percent by 3:00 Cut-off	98.65%	99.23%	99.12%	97.27%	99.22%	98.19%	97.84%	97.71%	98.23%	98.54%	99.45%	98.61%	98.49%
Cutoff Sigma	3.71	3.92	3.87	3.42	3.92	3.60	3.52	3.50	3.60	3.68	4.05	3.70	3.67
Percent by COB	99.79%	99.89%	99.87%	98.37%	99.71%	99.88%	99.76%	98.52%	99.75%	99.86%	99.87%	99.69%	99.60%
COB Sigma	4.36	4.57	4.51	3.64	4.26	4.54	4.32	3.67	4.31	4.49	4.51	4.24	4.15

P&I Timeliness Compliance – Agent Performance



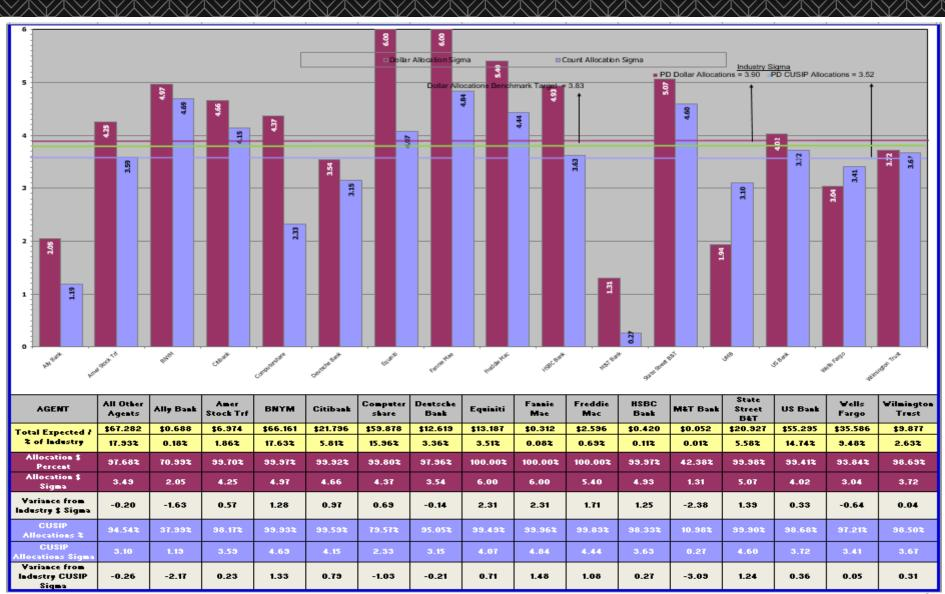
DTCC Internal (Green)

P&I Allocations Monthly Trend



DTCC Internal (Green)

P&I Allocations – Agent Performance



DTCC Internal (Green)