



ASSET SERVICES SIGMA- AGENT PERFORMANCE REPORT

January 2023

Executive Summary

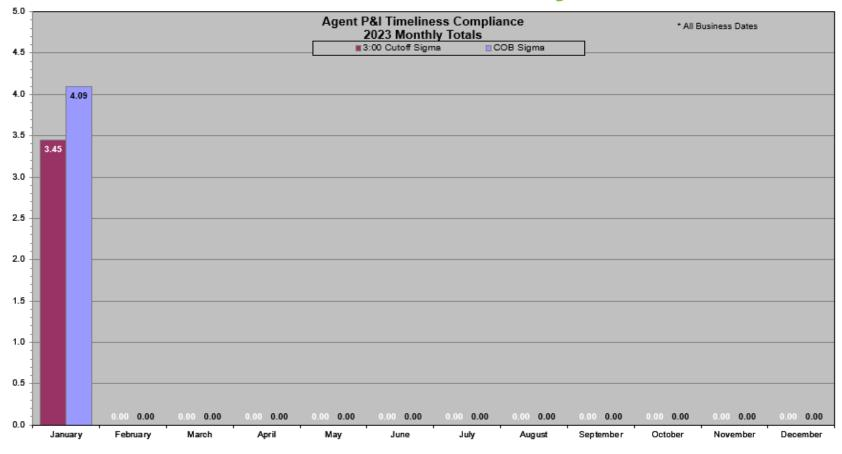
This report highlights the January 2023 performance of the top agents vs. industry targets. This report focuses on the following metrics:

Principal and Interest payment timeliness compliance - percentage of funds received from agents at cut-off (3:00pm ET) and at close of business (6:00pm ET), relative to the total dollars paid for the month. The Agent sigma performance for January 2023 was 3.45σ (97.42)%. This month's performance is below the target of 3.67σ (98.50)%.

Principal and Interest allocations on payable date - percentage of allocated dollars and CUSIPS, relative to the total expected dollars and CUSIPs allocated. The Agent sigma performance for January 2023 was 3.67σ (98.49)%. This month's performance is below the target of 3.83σ (99.00%).

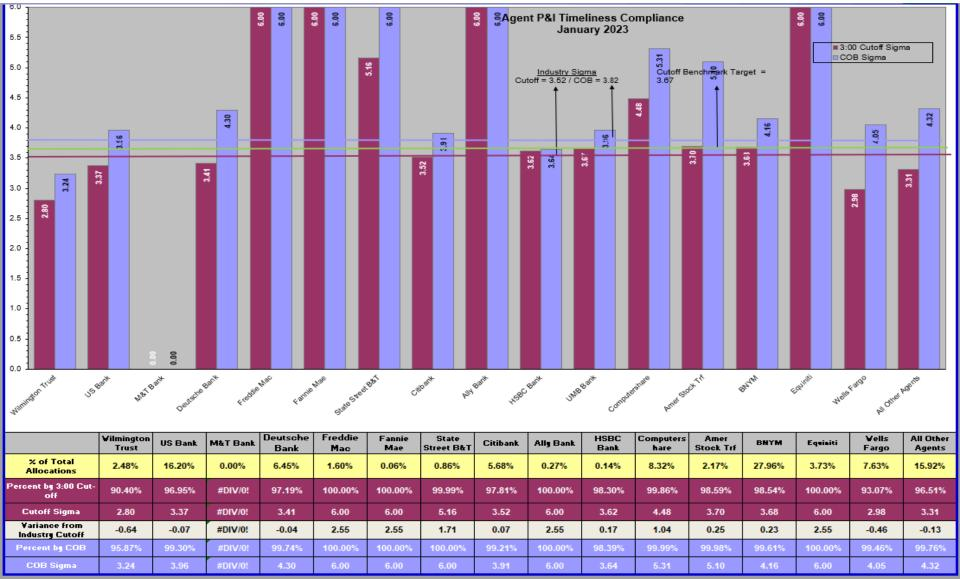
Please visit DTCC's web-site http://dtcc.com/asset-services/asset-services-performance-metrics.aspx for more detailed metric definitions and agent trend charts.

P&I Allocations Monthly Trend

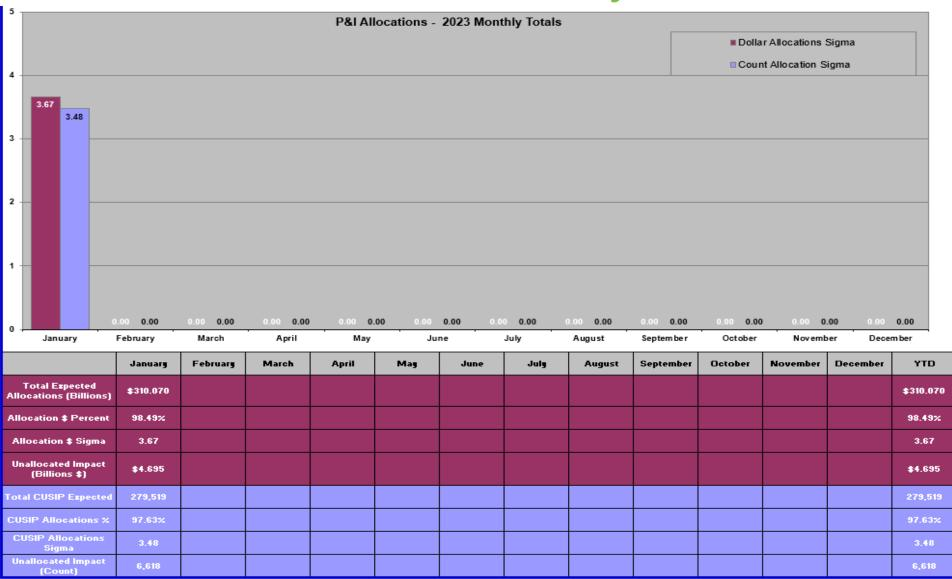


	January	February	March	April	May	June	July	August	September	October	November	December	YTD
Percent by 3:00 Cut-off	97.42%												97.42%
Cutoff Sigma	3.45												3.45
Percent by COB	99.53%												99.53%
COB Sigma	4.09												4.09

P&I Timeliness Compliance – Agent Performance



P&I Allocations Monthly Trend



P&I Allocations – Agent Performance

