

# Asset Services Sigma- Agent Performance Report

July 2019 Data

#### **Executive Summary**

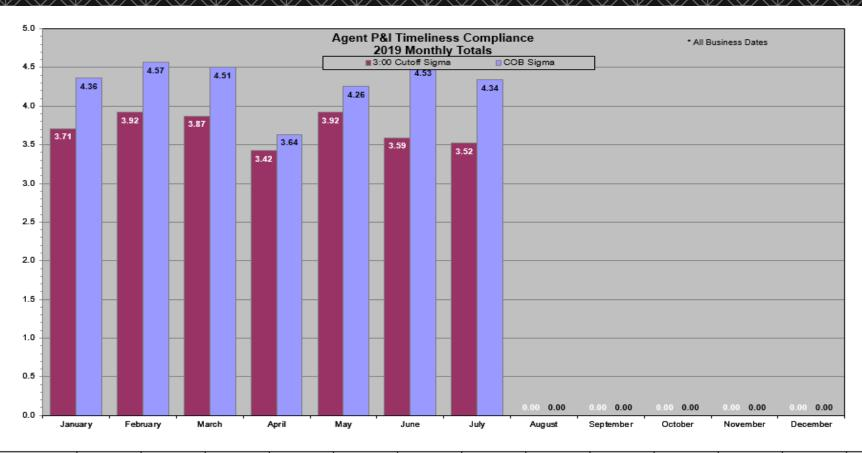
This report highlights the July 2019 performance of the top agents vs. industry targets. This report focuses on the following metrics:

Principal and Interest payment timeliness compliance - percentage of funds received from agents at cut-off (3:00pm ET) and at close of business (6:00pm ET), relative to the total dollars paid for the month. The Agent sigma performance for July 2019 was  $3.52\sigma$  97.85%%. This month's performance is below the target of  $3.67\sigma$  (98.50%).

Principal and Interest allocations on payable date - percentage of allocated dollars and CUSIPS, relative to the total expected dollars and CUSIPs allocated. The Agent sigma performance for July 2019 was  $3.64\sigma$  98.37%. This month's performance is below the target of  $3.83\sigma$  (99.00%).

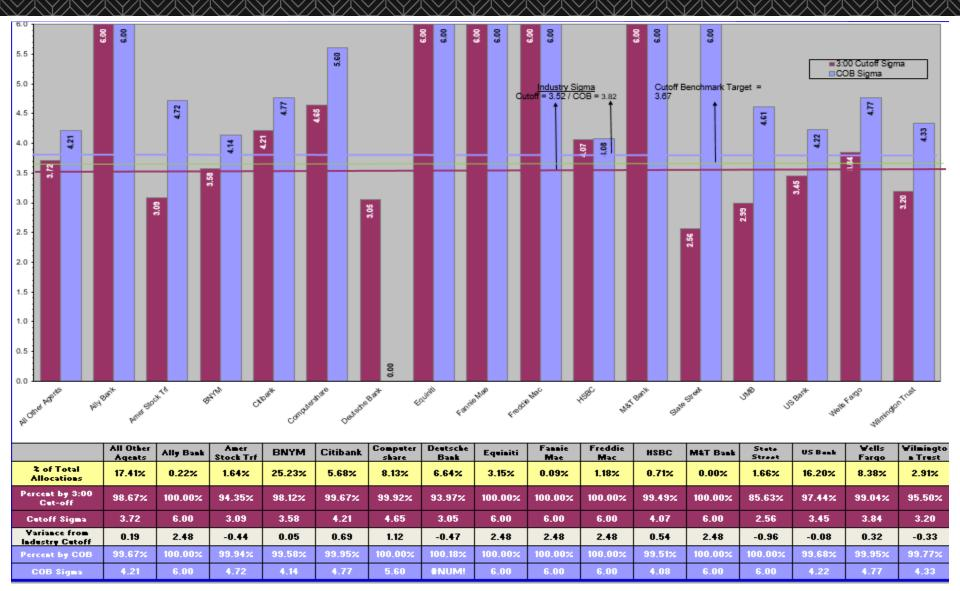
Please visit DTCC's web-site http://dtcc.com/asset-services/asset-services-performance-metrics.aspx for more detailed metric definitions and agent trend charts.

## **P&I Allocations Monthly Trend**

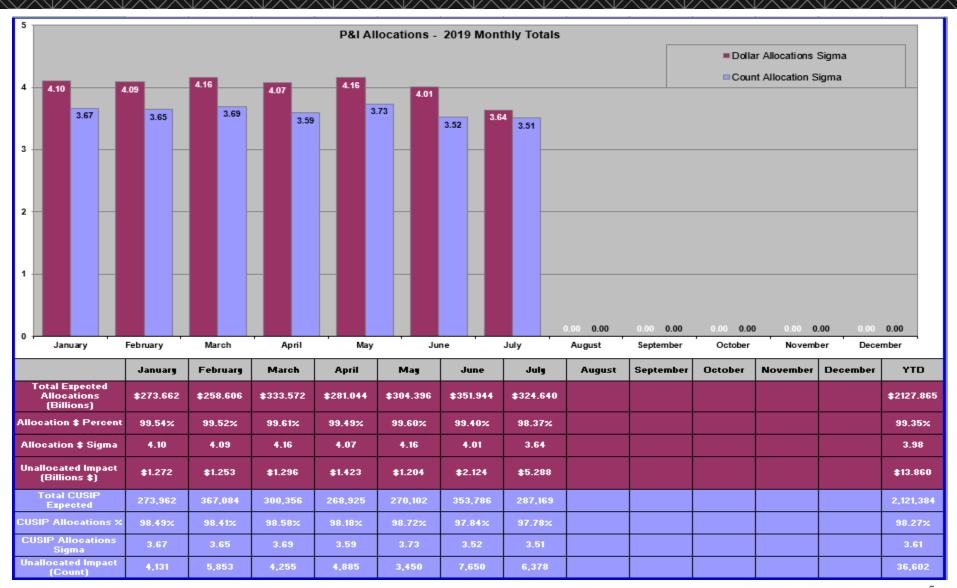


	January	February	March	April	May	June	July	August	September	October	November	December	YTD
Percent by 3:00 Cut-off	98.65%	99.23%	99.12%	97.27%	99.22%	98.18%	97.85%						98.49%
Cutoff Sigma	3.71	3.92	3.87	3.42	3.92	3.59	3.52						3.67
Percent by COB	99.79%	99.89%	99.87%	98.37%	99.71%	99.88%	99.78%						99.63%
COB Sigma	4.36	4.57	4.51	3.64	4.26	4.53	4.34						4.17

## **P&I Timeliness Compliance – Agent Performance**



#### **P&I Allocations Monthly Trend**



## **P&I Allocations – Agent Performance**

