

# Asset Services Sigma- Agent Performance Report

June 2020 Data

#### **Executive Summary**

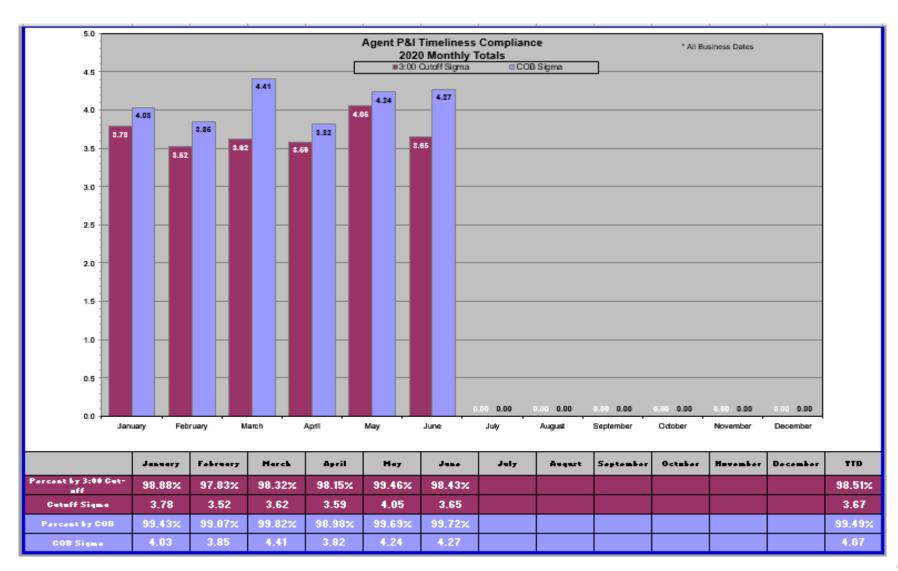
This report highlights the June 2020 performance of the top agents vs. industry targets. This report focuses on the following metrics:

Principal and Interest payment timeliness compliance - percentage of funds received from agents at cut-off (3:00pm ET) and at close of business (6:00pm ET), relative to the total dollars paid for the month. The Agent sigma performance for June 2020 was  $3.65\sigma$  98.43%. This month's performance is below the target of  $3.67\sigma$  (98.50)%.

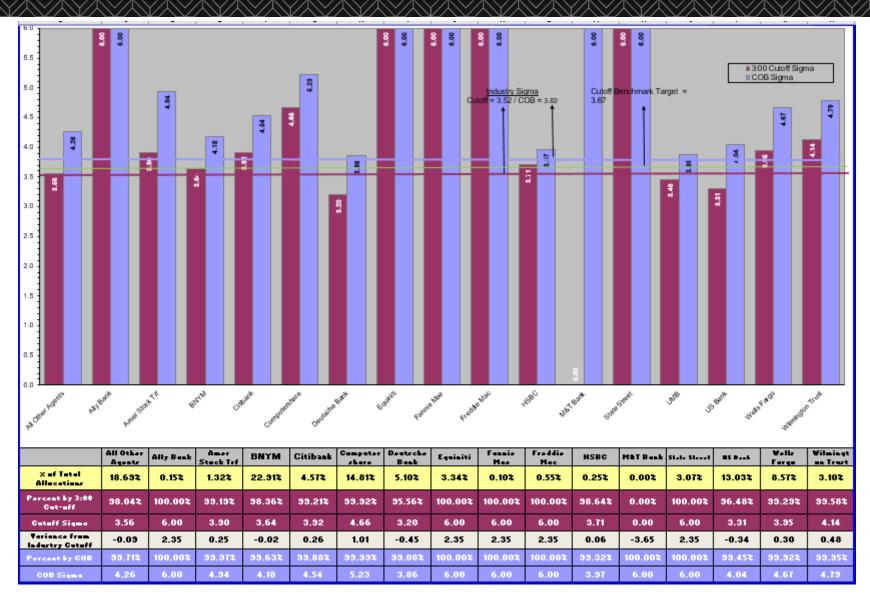
Principal and Interest allocations on payable date - percentage of allocated dollars and CUSIPS, relative to the total expected dollars and CUSIPs allocated. The Agent sigma performance for June 2020 was  $3.88\sigma$  99.14%. This month's performance is above the target of  $3.83\sigma$  (99.00%).

Please visit DTCC's web-site http://dtcc.com/asset-services/asset-services-performance-metrics.aspx for more detailed metric definitions and agent trend charts.

#### **P&I Allocations Monthly Trend**

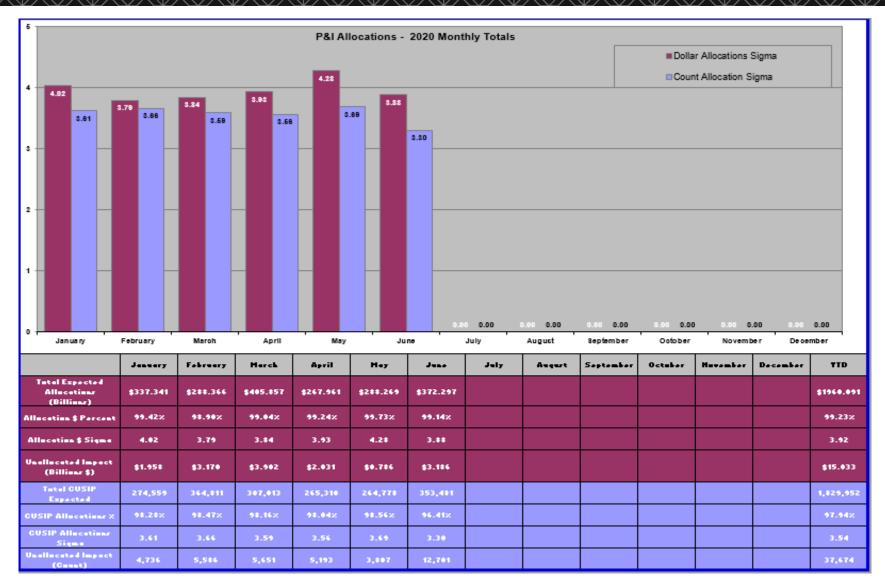


## **P&I Timeliness Compliance – Agent Performance**

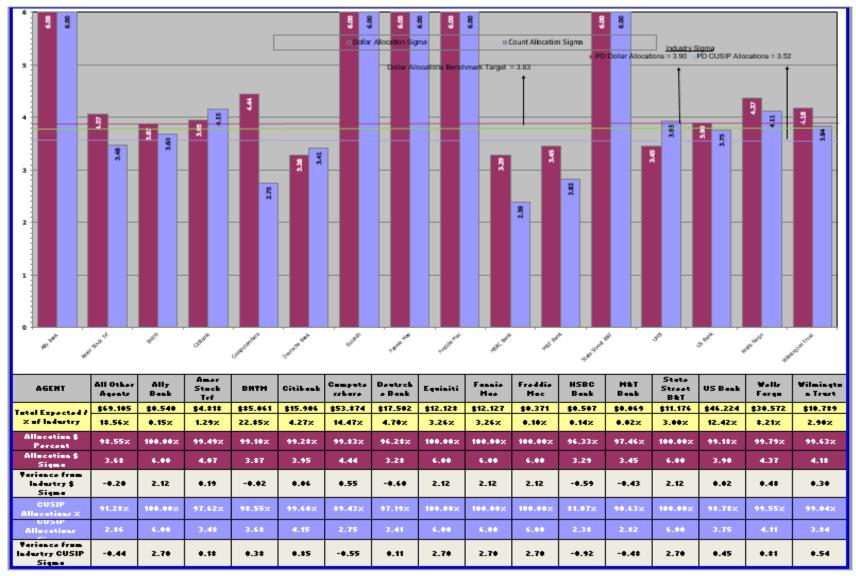


4

## **P&I Allocations Monthly Trend**



## **P&I Allocations – Agent Performance**



6