



AGENT REPORT CARD MAY 2023

Agent Report Card

This report highlights the performance of the top agents responsible for the processing of CMO/ABS securities in two specific areas of concern:

1) The unavailability of timely rate information.

2) Inaccurate rate information that requires amendment and therefore post payable date adjustments to DTCC's Clients.

The impact of each agent on last month's performance is reflected in bar charts showing "late/amended" information.

In addition, the top three agents with the best record in each category have been highlighted in **Green**.



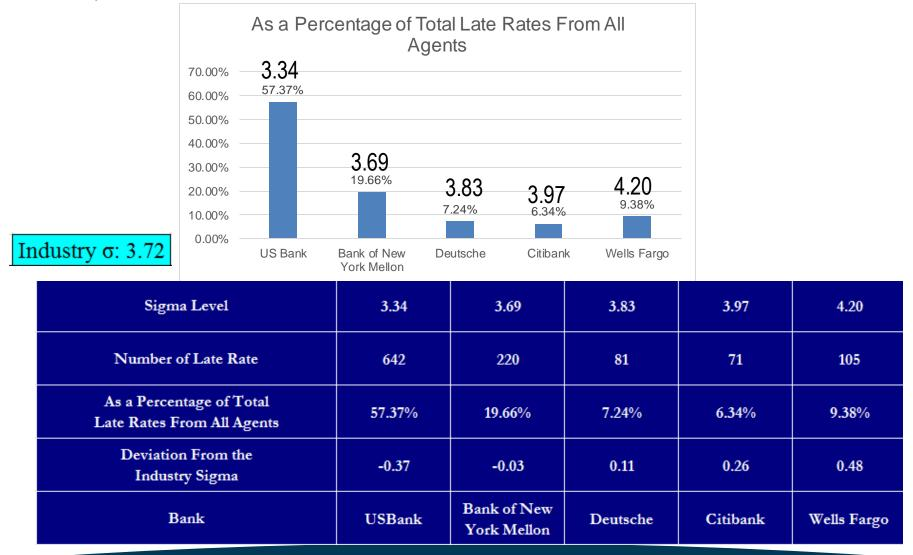
Agent Report Card - Rankings

Rankings based on a percentage of an agent's total rates (Best Three in each category highlighted in green)

Bank	Rates Open at COB P/D -1	Late Rates after 3:00p Cut-off on P/D	Amended Announcements	Amended Announcements 30 Days + after P/D
Bank of New York Mellon	5	5	1	2
Citibank	1	1	3	3
Deutsche Bank	4	2	2	1
US Bank	3	3	5	5
Wells Fargo	2	4	4	4

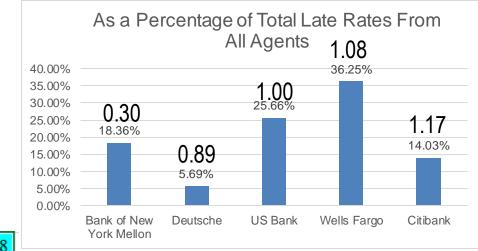
Conforming Late Rates CMO/ABS Payable on the 15th and 25th

Rates Open at COB on P/D -1



Conforming Late Rates CMO/ABS All Payable Dates, excluding the 15th and 25th

Rates Open at COB on P/D -1



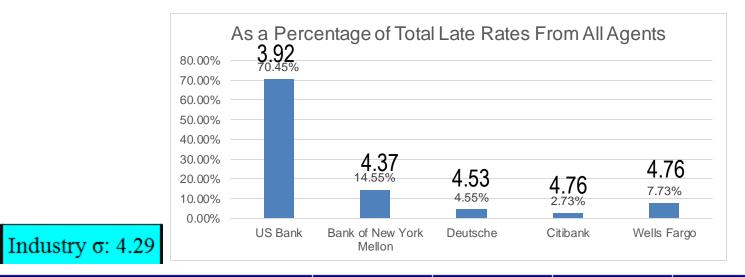
Industry σ: 0.98

Sigma Level	0.30	0.89	1.00	1.08	1.17
Number of Late Rate	581	180	812	1,147	444
As a Percentage of Total Late Rates From All Agents	18.36%	5.69%	25.66%	36.25%	14.03%
Deviation From the Industry Sigma	-0.68	-0.08	0.03	0.11	0.19
Bank	Bank of New York Mellon	Deutsche	USBank	Wells Fargo	CitiBank



All Late Rates CMO/ABS Payable on the 15th and the 25th

After 3:00p EST on payable date and subsequent days

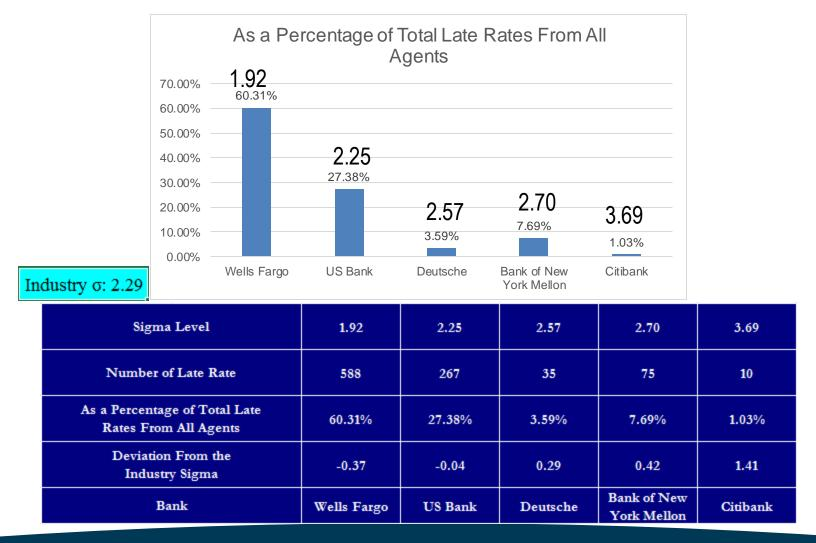


Sigma Level	3.92	4.37	4.53	4.76	4.76
Number of Late Rate	155	32	10	6	17
As a Percentage of Total Late Rates From All Agents	70.45%	14.55%	4.55%	2.73%	7.73%
Deviation From the Industry Sigma	-0.38	0.07	0.24	0.46	0.46
Bank	US Bank	Bank of New York Mellon	Deutsche	Citibank	Wells Fargo



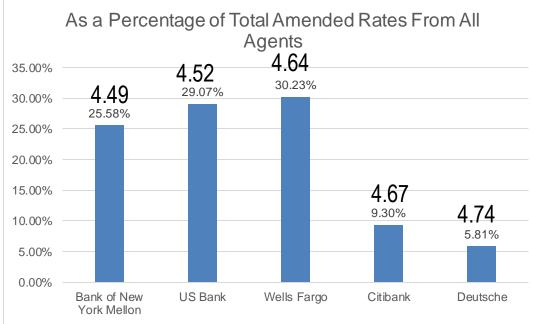
All Late Rates CMO/ABS Excluding Payable on the 15th and the 25th

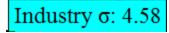
After 3:00p EST on payable date and subsequent days





All Amended Rates CMO/ABS

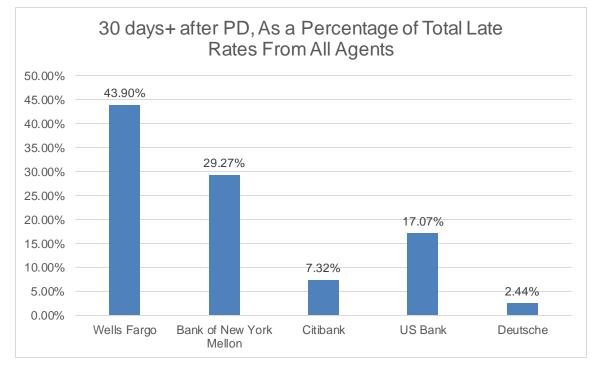




Sigma Level	4.49	4.52	4.64	4.67	4.74
Number of Amended Rates	22	25	26	8	5
As a Percentage of Total Amended Rates From All Agents	25.58%	29.07%	30.23%	9.30%	5.81%
Deviation From	-0.10	-0.07	0.05	0.09	0.15
Bank	Bank of New York Mellon	US Bank	Wells Fargo	Citibank	Deutsche



All Amended Rates CMO/ABS

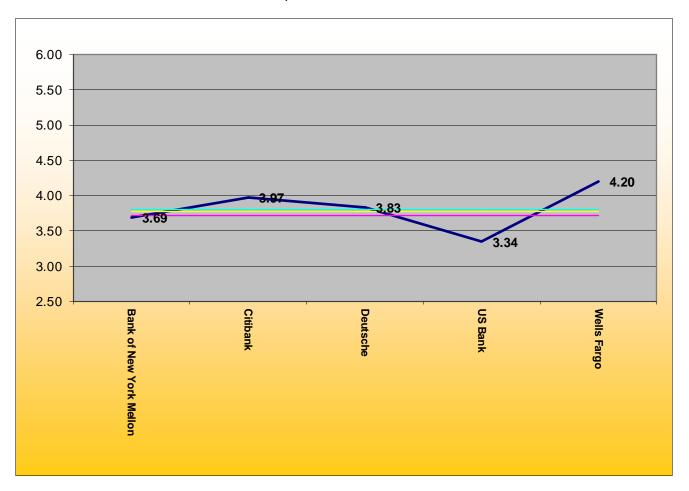


Number of Amended Rates 30 Days +	18	12	3	7	1
As a Percentage of 'Total Amended Rates From All Agents	43.90%	29.27%	7.32%	17.07%	2.44%
Bank	Wells Fargo	Bank of New York Mellon	Citibank	US Bank	Deutsche



Monthly Sigma Versus Targets Conforming Structed Securities – Payable 15th & 25th

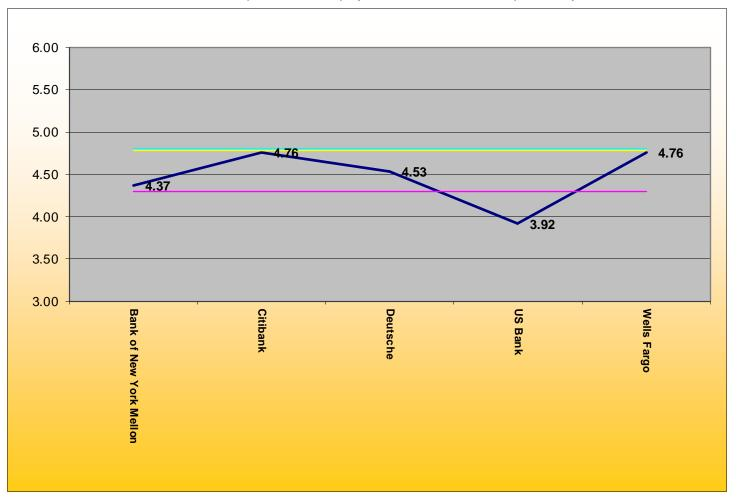
Rates open at COB on P/D -1





Monthly Sigma Versus Targets All Structed Securities – Payable 15th & 25th

After 3:00 p.m. EST on payable date and subsequent days"





Monthly Sigma Versus Targets All Structed Securities – Amended Rates

All Amended Rates CMO/ABS As a percentage of an agent's total rates

