



AGENT REPORT CARD NOVEMBER 2023

Agent Report Card

This report highlights the performance of the top agents responsible for the processing of CMO/ABS securities in two specific areas of concern:

- 1) The unavailability of timely rate information.
- 2) Inaccurate rate information that requires amendment and therefore post payable date adjustments to DTCC's Clients.

The impact of each agent on last month's performance is reflected in bar charts showing "late/amended" information.

In addition, the top three agents with the best record in each category have been highlighted in Green.

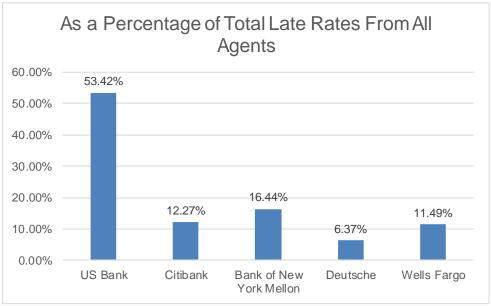
Agent Report Card - Rankings

Rankings based on a percentage of an agent's total rates (Best Three in each category highlighted in green)

Bank	Rates Open at COB P/D - 1	Late Rates after 3:00 pm Cut-off on P/D	Amended Announcements	Amended Announcements 30 Days + after P/D	
Bank of New York Mellon	5	4	3	3	
Citibank	2	2	1	1	
Deutsche Bank	1	1	2	2	
US Bank	3	3	5	4	
Wells Fargo	4	5	4	5	

Conforming Late Rates CMO/ABS Payable on the 15th and 25th

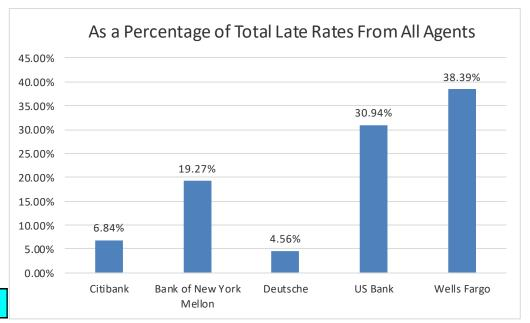
Rates Open at COB on P/D -1



Industry σ: 3.67

Sigma Level	3.28	3.70	3.72	3.83	4.09
Number of Late Rate	679	156	209	81	146
As a Percentage of Total Late Rates From All Agents	53.42%	12.27%	16.44%	6.37%	11.49%
Deviation From the Industry Sigma	-0.38	0.03	0.05	0.17	0.43
Bank	US Bank	Citibank	Bank of New York Mellon	Deutsche	Wells Fargo

Conforming Late Rates CMO/ABS All Payable Dates, excluding the 15th and 25th Rates Open at COB on P/D -1

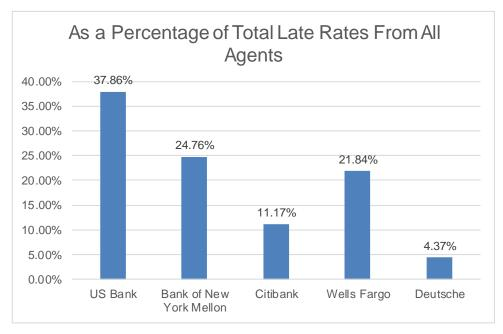


Industry σ : 0.23

Sigma Level	#NUM!	#NUM!	#NUM!	0.48	1.11
Number of Late Rate	225	634	150	1,018	1,263
As a Percentage of Total Late Rates From All Agents	6.84%	19.27%	4.56%	30.94%	38.39%
Deviation From the Industry Sigma	#NUM!	#NUM!	#NUM!	0.25	0.88
Bank	CitiBank	Bank of New York Mellon	Deutsche	USBank	Wells Fargo

All Late Rates CMO/ABS Payable on the 15th and the 25th

After 3:00p EST on payable date and subsequent days



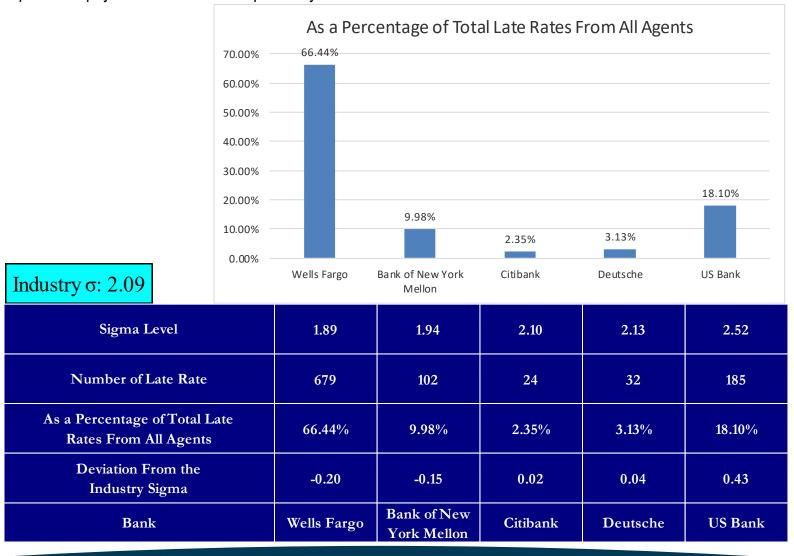
Industry σ: 4.31

Sigma Level	4.13	4.22	4.37	4.48	4.56
Number of Late Rate	78	51	23	45	9
As a Percentage of Total Late Rates From All Agents	37.86%	24.76%	11.17%	21.84%	4.37%
Deviation From the Industry Sigma	-0.18	-0.09	0.06	0.16	0.25
Bank	US Bank	Bank of New York Mellon	Citibank	Wells Fargo	Deutsche

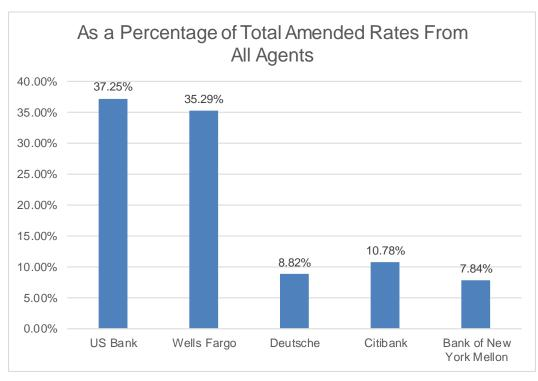
All Late Rates

CMO/ABS Excluding Payable on the 15th and the 25th

After 3:00p EST on payable date and subsequent days



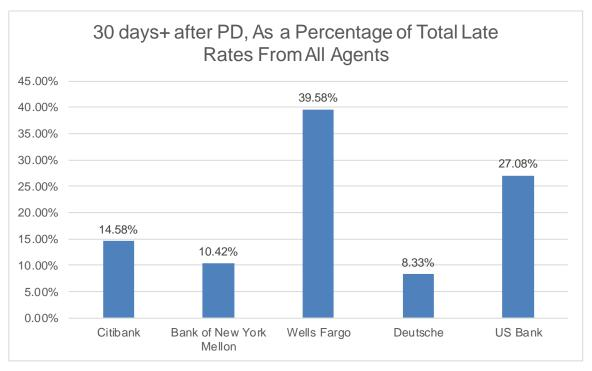
All Amended Rates CMO/ABS



Industry σ: 4.53

Sigma Level	4.36	4.54	4.56	4.60	4.78
Number of Amended Rates	38	36	9	11	8
As a Percentage of Total Amended Rates From All Agents	37.25%	35.29%	8.82%	10.78%	7.84%
Deviation From	-0.17	0.01	0.03	0.06	0.25
Bank	US Bank	Wells Fargo	Deutsche	Citibank	Bank of New York Mellon

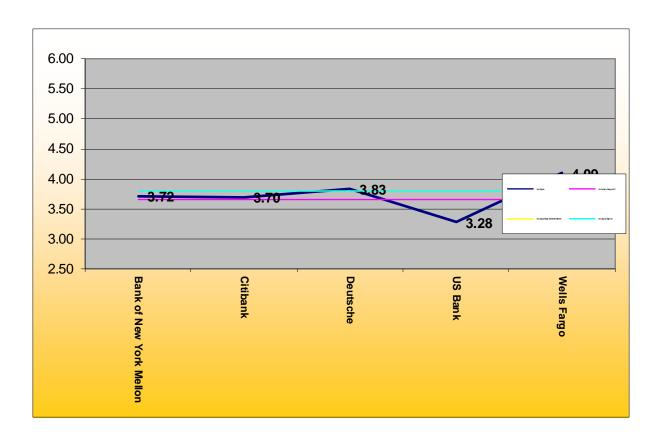
All Amended Rates CMO/ABS



Number of Amended Rates 30 Days +	7	5	19	4	13
As a Percentage of Total Amended Rates From All Agents	14.58%	10.42%	39.58%	8.33%	27.08%
Bank	Citibank	Bank of New York Mellon	Wells Fargo	Deutsche	US Bank

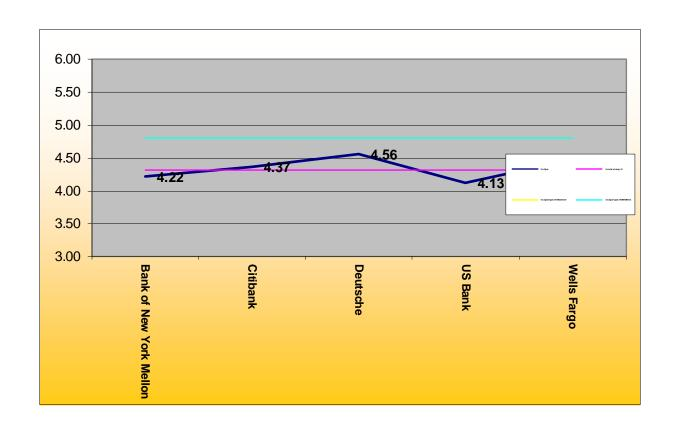
Monthly Sigma Versus Targets Conforming Structed Securities – Payable 15th & 25th

Rates open at COB on P/D -1



Monthly Sigma Versus Targets All Structed Securities – Payable 15th & 25th

After 3:00 p.m. EST on payable date and subsequent days"



Monthly Sigma Versus Targets All Structed Securities – Amended Rates

All Amended Rates CMO/ABS As a percentage of an agent's total rates

