

Asset Services Sigma- Agent Performance Report

August 2017 Data

September 4, 2017

Executive Summary

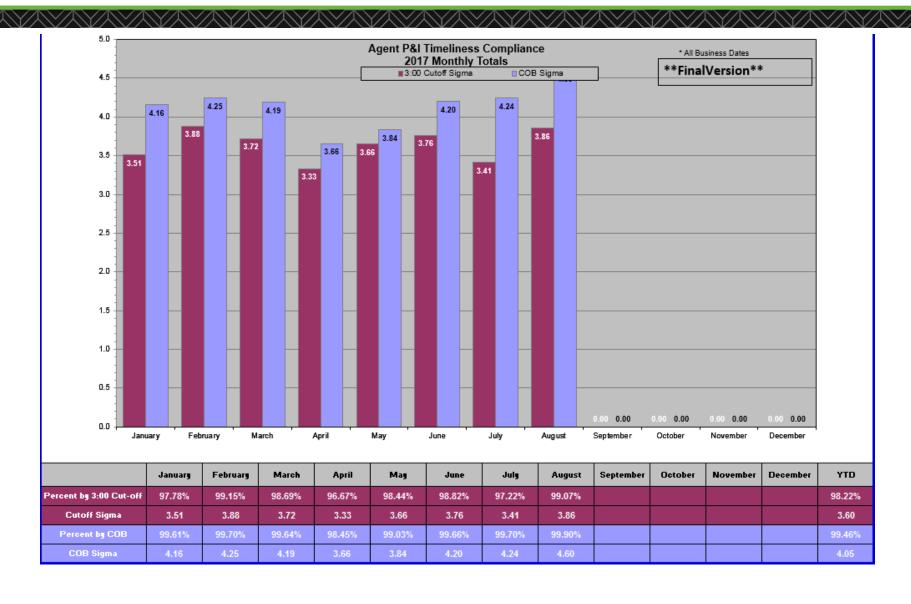
This report highlights the April 2017 performance of the top agents vs. industry targets. This report focuses on the following metrics:

Principal and Interest payment timeliness compliance - percentage of funds received from agents at cut-off (3:00pm ET) and at close of business (6:00pm ET), relative to the total dollars paid for the month. The Agent sigma performance for August 2017 was 3.86σ (99.07%). This month's performance is above the target of 3.67σ (98.50%).

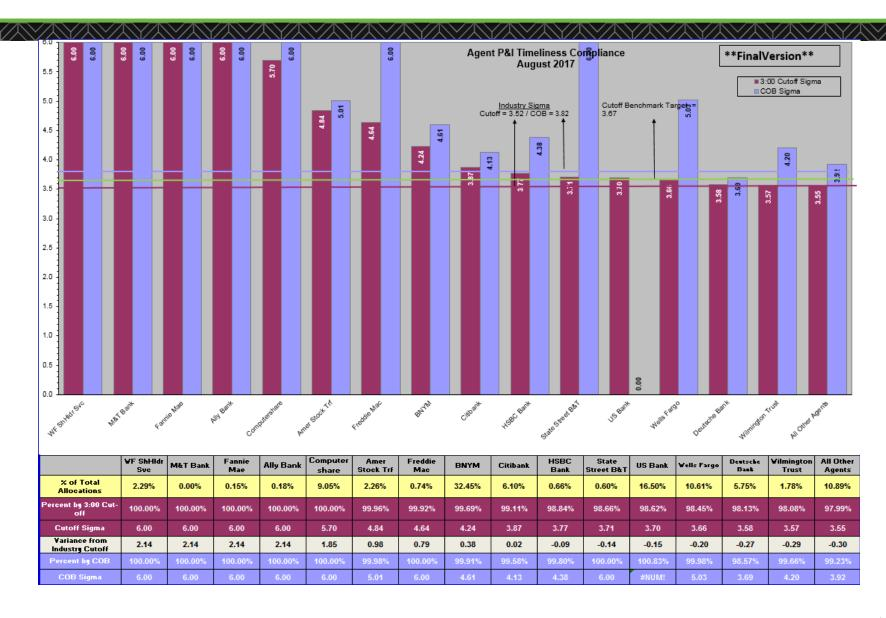
Principal and Interest allocations on payable date - percentage of allocated dollars and CUSIPS, relative to the total expected dollars and CUSIPs allocated. The Agent sigma performance for April 2017 was 4.60σ (99.90%). This month's performance is above the target of 3.83σ (99.00%).

Please visit DTCC's web-site http://dtcc.com/asset-services/asset-services-performance-metrics.aspx for more detailed metric definitions and agent trend charts.

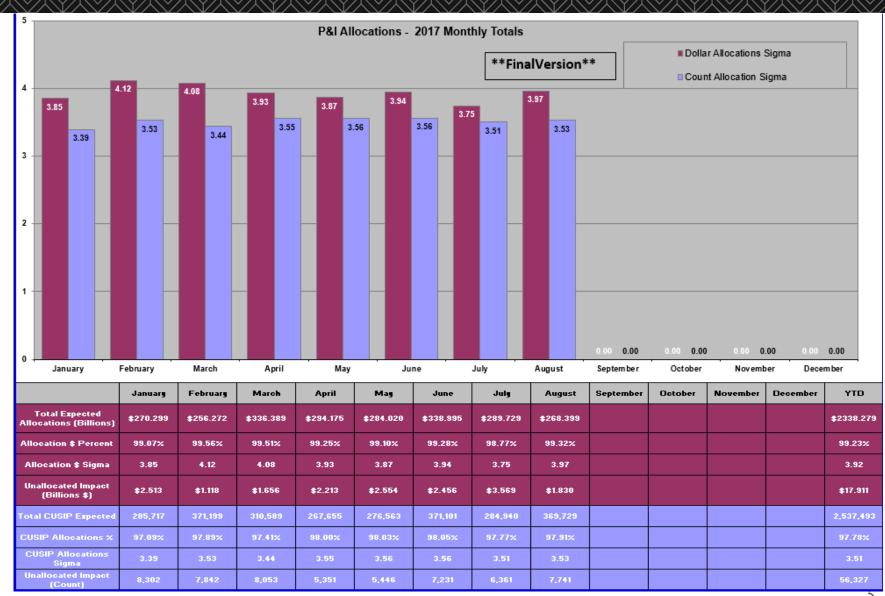
P&I Timeliness Compliance Monthly Trend



P&I Timeliness Compliance – Agent Performance



P&I Allocations Monthly Trend



DTCC Internal (Green)

P&I Allocations – Agent Performance

