DTCC

AGENT REPORT CARD

DTCC Non Confidential (White)

October 2016

This report highlights the performance of the top agents responsible for the processing of CMO/ABS securities in two specific areas of concern:

- 1) The unavailability of timely rate information.
- 2) Inaccurate rate information that requires amendment and therefore post payable date adjustments to DTCC's Clients.

The impact of each agent on last month's performance is reflected in bar charts showing "late/amended" information.

In addition, the top three agents with the best record in each category have been highlighted in Green.

Agent Report Card - Rankings

Agent Report Card

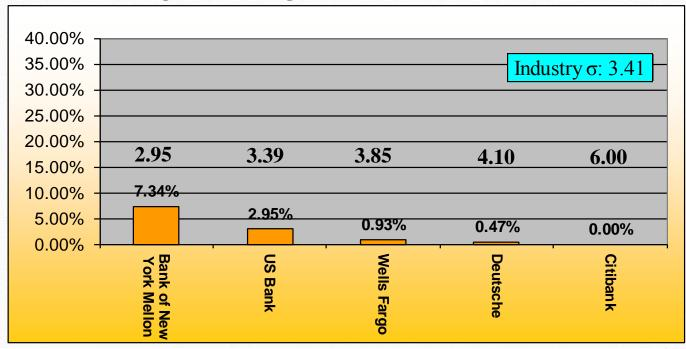
Rankings based on a percentage of an agent's total rates

(Best three in each category highlighted in green)

| | Rates Open at COB P/D - 1 | Late Rates after 3:00 pm Cut-off on P/D | Amended Announcements | Amended Announcements 30 Days + after P/D |
|----------------------------|------------------------------|--|--------------------------|---|
| Bank of New York Mellon | 5 | 5 | 5 | 4 |
| Citibank | 1 | 1 | 1 | 1 |
| Deutsche Bank | 2 | 1 | 3 | 3 |
| US Bank | 4 | 4 | 4 | 5 |
| Wells Fargo | 3 | 3 | 2 | 2 |
| | | | | |

Conforming Late Rates CMO/ABS Payable on the 15th and 25th

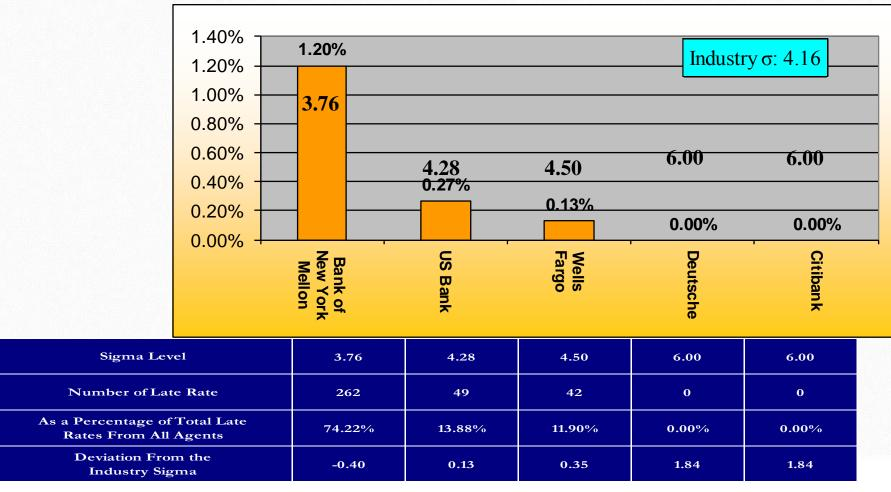
Rates open at COB on P/D –1 As a percentage of an agent's total rates



| Sigma Level | 2.95 | 3.39 | 3.85 | 4.10 | 6.00 |
|--|--------|--------|--------|-------|-------|
| Number of Late Rate | 1,605 | 538 | 292 | 62 | 0 |
| As a Percentage of Total Late Rates From All Agents | 64.28% | 21.55% | 11.69% | 2.48% | 0.00% |
| Deviation From the Industry Sigma | -0.46 | -0.02 | 0.44 | 0.68 | 2.59 |

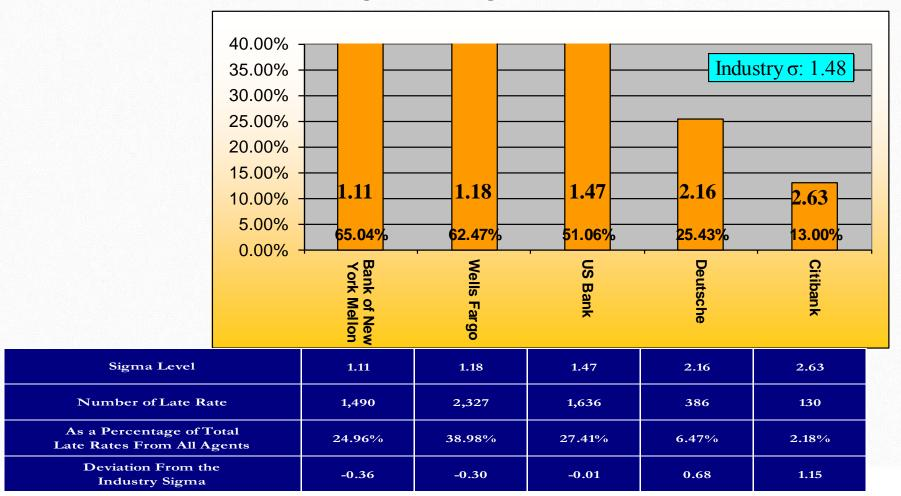
All Late Rates CMO/ABS Payable on the 15th and the 25th

After 3:00 p.m. EST on payable date and subsequent days As a percentage of an agent's total Rates



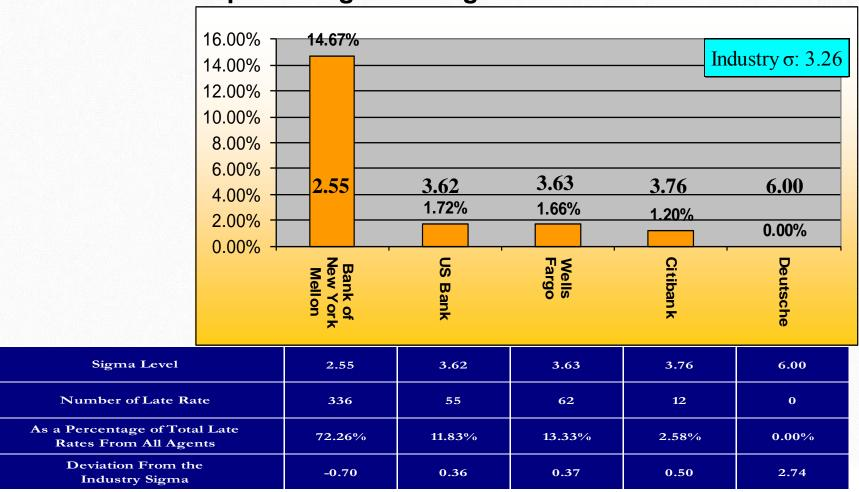
Conforming Late Rates CMO/ABS All Payable Date excluding the 15th and

Rates open at COB on P/D –1 As a percentage of an agent's total rates



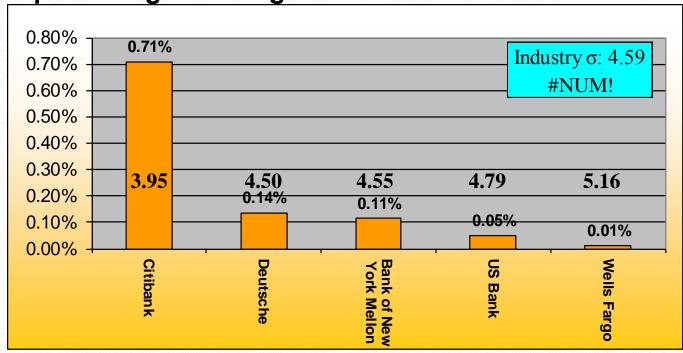
All Late Rates CMO/ABS Excluding Payable on the 15th and the

After 3:00 p.m. EST on payable date and subsequent days As a percentage of an agent's total Rates



All Amended Rates CMO/ABS

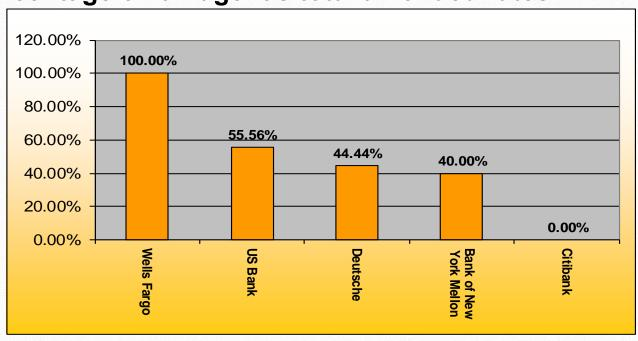
As a percentage of an agent's total rates



| Sigma Level | 3.95 | 4.50 | 4.55 | 4.79 | 5.16 |
|---|--------|--------|--------|--------|-------|
| Number of Amended Rates | 32 | 18 | 25 | 9 | 4 |
| As a Percentage of Total Amended Rates From All Agents | 36.36% | 20.45% | 28.41% | 10.23% | 4.55% |
| Deviation From | -0.64 | -0.10 | -0.04 | 0.20 | 0.56 |

All Amended Rates CMO/ABS

30 days+ after payable date As a percentage of an agent's total amended rates



| Number of Amended Rates 30 Days + | 4 | 5 | 8 | 10 | 0 |
|--|--------|--------|--------|--------|-------|
| As a Percentage of Total Amended Rates From All Agents | 14.81% | 18.52% | 29.63% | 37.04% | 0.00% |

Agent Report Card October Entity Responsible

| Agent | Paying Agent | Calculation Agent | Servicer | Third Parties | Re- Securitization | Total | Percentage of Total | Total Allocation Volume | Revision Percentage Rate |
|------------------|-----------------|----------------------|----------|------------------|-----------------------|-------|------------------------|-------------------------------|--------------------------------|
| BNY Mellon | 12 | 30 | 0 | 0 | 0 | 42 | 19.00% | 24,144 | 0.17% |
| Wells Fargo | 0 | 9 | 0 | 2 | 0 | 11 | 4.98% | 35,144 | 0.03% |
| U.S. Bank | 46 | 12 | 11 | 2 | 0 | 71 | 32.13% | 21,418 | 0.33% |
| Citi | 0 | 2 | 0 | 30 | 0 | 32 | 14.48% | 5,528 | 0.58% |
| Deutsche Bank | 33 | 31 | 1 | 0 | 0 | 65 | 29.41% | 14,646 | 0.44% |
| Total | 91 | 84 | 12 | 34 | 0 | 221 | 100.00% | 100,880 | 1.56% |

Agent Report Card

October's Breakdown of Top Calculation Agents and Servicers Responsible for Revisions

| Calculation Agent/Servicer | Calculation Agent or Servicer | Count @ Deal Level | Count @ Revision Level | Percentage of Total @ Revision Level |
|----------------------------|----------------------------------|-----------------------|---------------------------|--|
| BNY Mellon | Calculation Agent | 13 | 29 | 30.21% |
| Deutsche Bank | Calculation Agent | 11 | 22 | 22.92% |
| US Bank | Calculation Agent | 4 | 9 | 9.38% |
| Wells Fargo | Calculation Agent | 6 | 9 | 9.38% |
| USAA Federal Savings Bank | Servicer | 1 | 6 | 6.25% |
| Other | | 14 | 21 | 21.88% |
| Total | | 49 | 96 | |

Agent Report Card

October's Root Cause Breakdown

| | 0 | perational | | | | | | | |
|---------------------|-----------------------|------------|--|----|----|-------------------------------|--|---|--------------|
| Agent | As Paying Agent | Ac Calc | Other Calc. Agents and Servicers | | | Late Payments on Assets | Document ambiguity at Ioan level | Document ambiguity at trust level | Undetermined |
| Bank of New York | 4 | 5 | 1 | 17 | 4 | 4 | 0 | 0 | 0 |
| Deutsche Bank | 0 | 8 | 0 | 3 | 14 | 40 | 0 | 0 | 0 |
| СІТІ | 0 | 0 | 0 | 0 | 2 | 0 | 0 | 30 | 0 |
| US Bank | 20 | 8 | 7 | 10 | 26 | 0 | 0 | 0 | 0 |
| Wells Fargo | 0 | 8 | 2 | 0 | 0 | 1 | 0 | 0 | 0 |
| Total | 24 29 | | 10 | 30 | 46 | 45 | 0 | 30 | 0 |
| | | 63 | | | | | | | |

Agent Report Card October's Breakdown of Operational Errors

| Entity Initiating Revision | Percentage of Total @ Deal Level | Count @ Revision Level | Percentage of Total @ Revision Level |
|--|-------------------------------------|------------------------|---|
| Calculation Agent | 50.00% | 38 | 54.29% |
| Paying Agent | 33.33% | 24 | 34.29% |
| Servicer | 8.33% | 4 | 5.71% |
| Third Parties (other than servicer/ calc. agent) | 8.33% | 4 | 5.71% |
| Total | 100.00% | 136 | 100.00% |

Agent Report Card

October's Aging Analysis

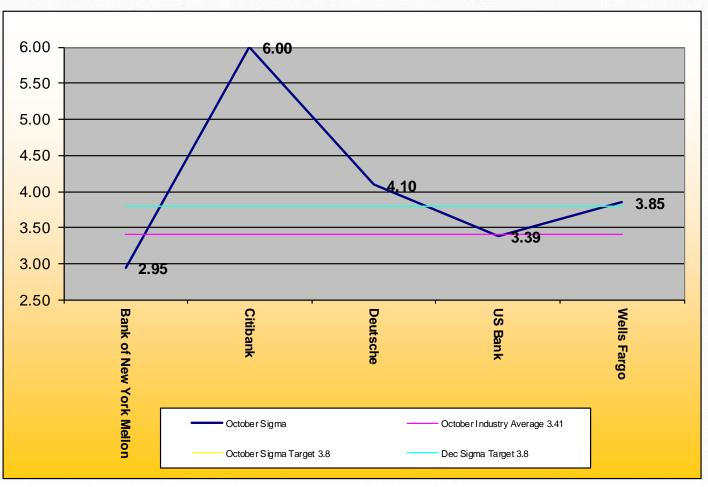
| | >365 | | >180 | | 180-120 | | 119-90 | | <90 | |
|---------------------|-------------------|-----------------------------------|-------------------|-----------------------------------|-------------------|-----------------------------------|-------------------|-----------------------------------|-------------------|-----------------------------------|
| Agent | # of Revisions | % of Agents Total Revisions |
| Bank of New York | 0 | 0.00% | 0 | 0.00% | 0 | 0.00% | 0 | 0.00% | 42 | 100.00% |
| Citibank | 1 | 2.94% | 0 | 0.00% | 1 | 2.94% | 0 | 0.00% | 32 | 94.12% |
| Deutsche Bank | 0 | 0.00% | 0 | 0.00% | 0 | 0.00% | 0 | 0.00% | 65 | 100.00% |
| US Bank | 0 | 0.00% | 0 | 0.00% | 0 | 0.00% | 0 | 0.00% | 71 | 100.00% |
| Wells Fargo | 0 | 0.00% | 0 | 0.00% | 0 | 0.00% | 0 | 0.00% | 11 | 100.00% |
| Total | 1 | 0.45% | 0 | 0.00% | 1 | 0.45% | 0 | 0.00% | 221 | 99.10% |

^{**}DTC is only processing revisions that are <90 days

Monthly Sigma Versus Targets

Conforming Structured Securities - Payable 15/25

Open rates at COB on P/D-1

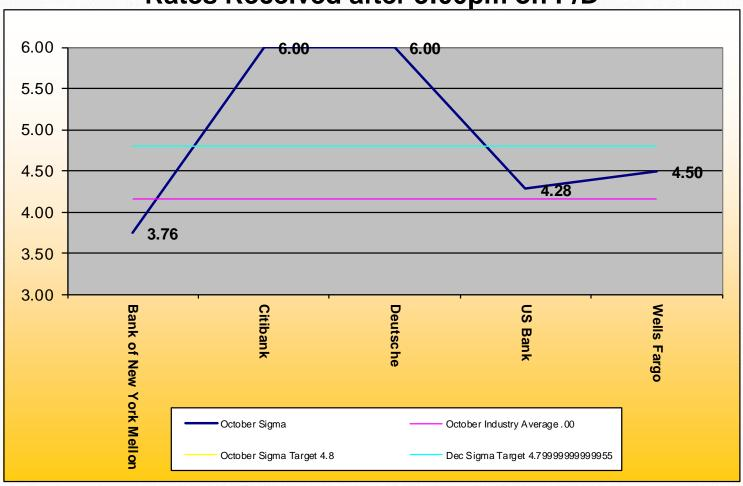


DTCC Non Confidential (White)

Monthly Sigma Versus Targets

All Structured Securities – Payable 15/25





Monthly Sigma Versus Targets

All Structured Securities – Amended Rates

As a percentage of Total Rates

