

AGENT REPORT CARD

September 2018

DTCC Non Confidential (White)

This report highlights the performance of the top agents responsible for the processing of CMO/ABS securities in two specific areas of concern:

- 1) The unavailability of timely rate information.
- 2) Inaccurate rate information that requires amendment and therefore post payable date adjustments to DTCC's Clients.

The impact of each agent on last month's performance is reflected in bar charts showing "late/amended" information.

In addition, the top three agents with the best record in each category have been highlighted in <u>Green</u>.

Agent Report Card - Rankings

Agent Report Card

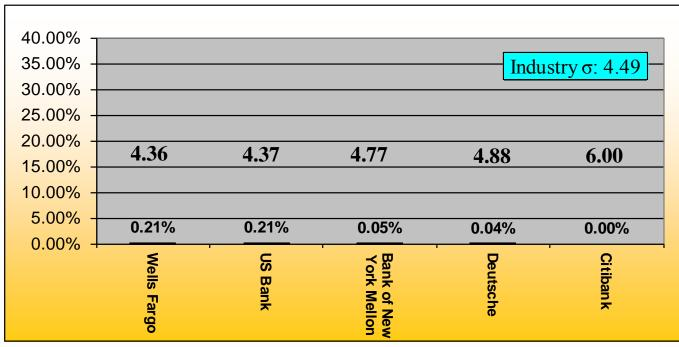
Rankings based on a percentage of an agent's total rates

(Best three in each category highlighted in green)

	Rates Open at COB P/D - 1	Late Rates after 3:00 Amended pm Cut-off on P/D Announcements		Amended Announcements 30 Days + after P/D
Bank of New York Mellon	3	5	4	2
Citibank	1	2	1	1
Deutsche Bank	2	1	2	4
US Bank	4	3	5	5
Wells Fargo	Wells Fargo 5		2	2

Conforming Late Rates CMO/ABS Payable on the 15th and 25th

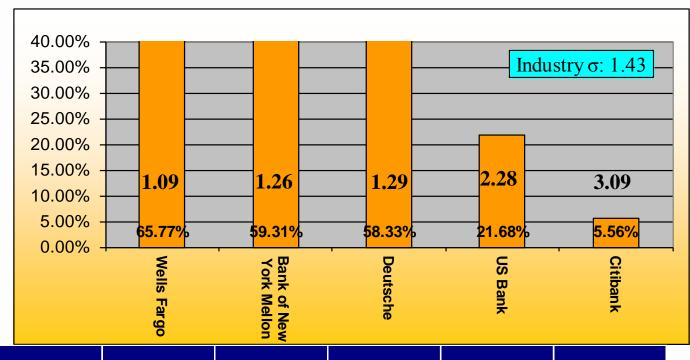
Rates open at COB on P/D -1 As a percentage of an agent's total rates



Sigma Level	4.36	4.37	4.77	4.88	6.00
Number of Late Rate	67	34	10	4	0
As a Percentage of Total Late Rates From All Agents	58.26%	29.57%	8.70%	3.48%	0.00%
Deviation From the Industry Sigma	-0.13	-0.12	0.27	0.39	1.51

Conforming Late Rates CMO/ABS All Payable Date excluding the 15th and

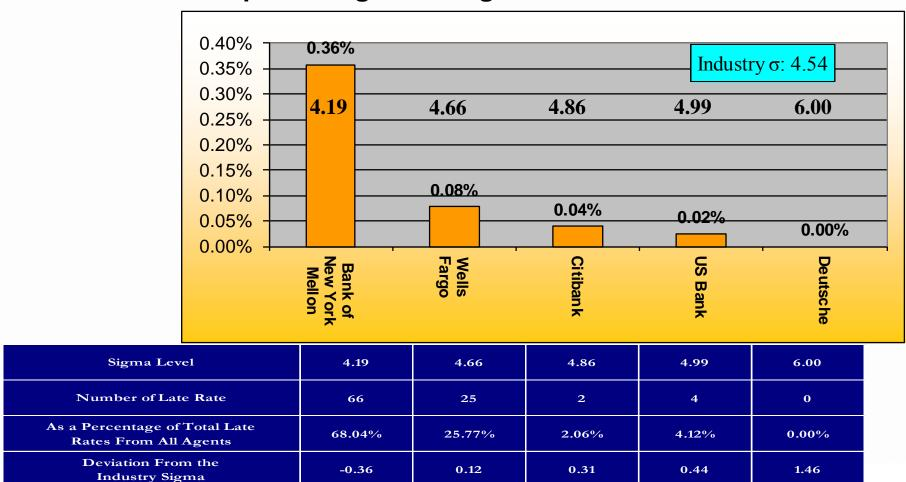
Rates open at COB on P/D -1 As a percentage of an agent's total rates



Sigma Level	1.09	1.26	1.29	2.28	3.09
Number of Late Rate	1,005	395	119	116	10
As a Percentage of Total Late Rates From All Agents	61.09%	24.01%	7.23%	7.05%	0.61%
Deviation From the Industry Sigma	-0.33	-0.16	-0.14	0.85	1.66

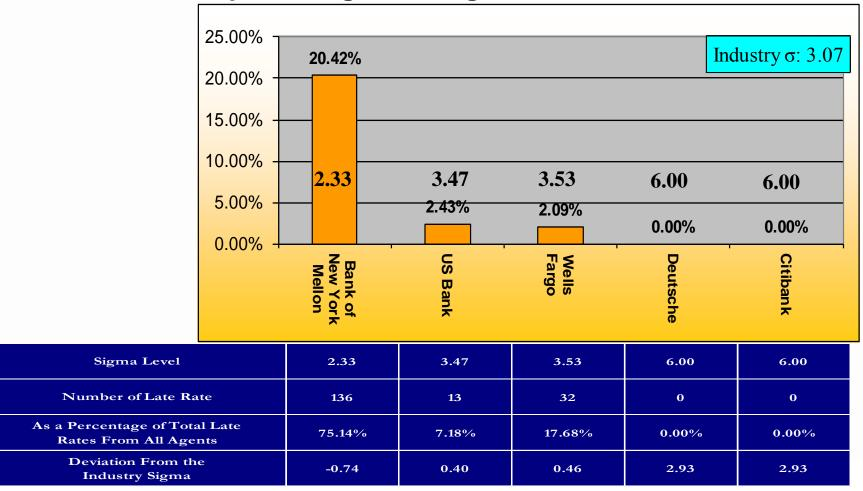
All Late Rates CMO/ABS Payable on the 15th and the 25th

After 3:00 p.m. EST on payable date and subsequent days As a percentage of an agent's total Rates



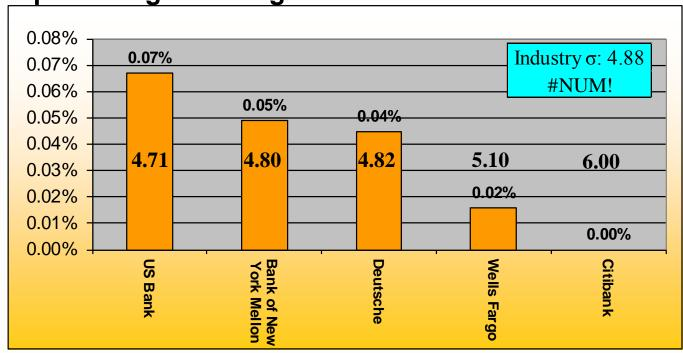
All Late Rates CMO/ABS Excluding Payable on the 15th and the

After 3:00 p.m. EST on payable date and subsequent days As a percentage of an agent's total Rates



All Amended Rates CMO/ABS

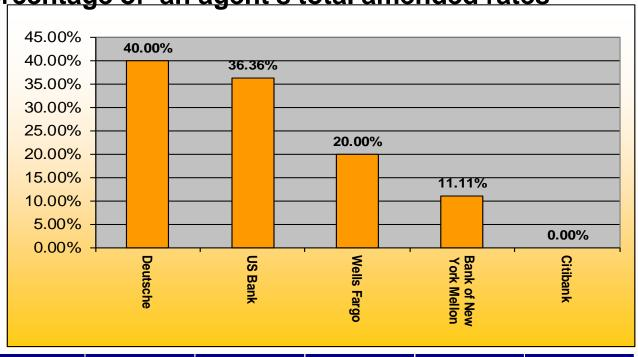
As a percentage of an agent's total rates



Sigma Level	4.71	4.80	4.82	5.10	6.00
Number of Amended Rates	11	9	5	5	0
As a Percentage of Total Amended Rates From All Agents	36.67%	30.00%	16.67%	16.67%	0.00%
Deviation From	-0.17	-0.08	-0.06	0.22	1.12

All Amended Rates CMO/ABS

30 days+ after payable date
As a percentage of an agent's total amended rates



Number of Amended Rates 30 Days +	2	4	1	1	0
As a Percentage of Total Amended Rates From All Agents	25.00%	50.00%	12.50%	12.50%	0.00%

Agent Report Card September's Entity Responsible

Agent	Paying Agent	Calculation Agent	Servicer	Third Parties	Re- Securitization	Total	Percentage of Total	Total Allocation Volume	Revision Percentage Rate
BNY Mellon	19	3	7	0	0	27	16.77%	19,075	0.14%
Wells Fargo	2	12	4	3	0	21	13.04%	33,506	0.06%
U.S. Bank	68	14	0	16	0	98	60.87%	16,968	0.57%
Citi	0	3	0	0	0	3	1.86%	5,120	0.05%
Deutsche Bank	7	5	0	0	0	12	7.45%	11,413	0.10%
Total	96	37	11	19	0	161	100.00%	86,082	0.18%

Agent Report Card

September's Breakdown of Top Calculation Agents and Servicers Responsible for Revisions

Calculation Agent/Servicer	Calculation Agent or Servicer	Count @ Deal Level	Count @ Revision Level	Percentage of Total @ Revision Level
Wells Fargo	Calculation Agent	4	12	25.00%
JP Morgan Chase	Calculation Agent	1	12	25.00%
Ballantyne Re PLC	Servicer	2	5	10.42%
Deutsche Bank	Calculation Agent	2	4	8.33%
Other			15	31.25%
Total		19	48	100.00%

Agent Report Card

September's Root Cause Breakdown

	Operational Error								
Agent	As Paying Agent	As Calc. Agent	Other Calc. Agents and Servicers	Modification of Underlying Asset	Other	Late Payment on Assets	Undetermined	Document ambiguity at trust level	Document ambiguity at Ioan level
Bank of New York	16	0	0	1	2	9	0	0	1
Deutsche Bank	5	4	0	0	3	0	0	0	0
СІТІ	0	3	0	0	0	0	0	0	0
US Bank	55	1	17	2	22	1	0	0	0
Wells Fargo	2	8	7	0	4	0	0	0	0
Total	78	16	24	3	31	10	0	0	1
	118								

Agent Report Card
September's Breakdown of Operational Errors

Entity Initiating Revision	Percentage of Total @ Deal Level	Count @ Revision Level	Percentage of Total @ Revision Level	
Paying Agent	32	78	66.10%	
Calculation Agent	8	28	23.73%	
Third Parties (other than servicer / calculation agent)	6	8	6.78%	
Servicer	3	4	3.39%	
Total	49	118	100.00%	

Agent Report Card

September's Aging Analysis

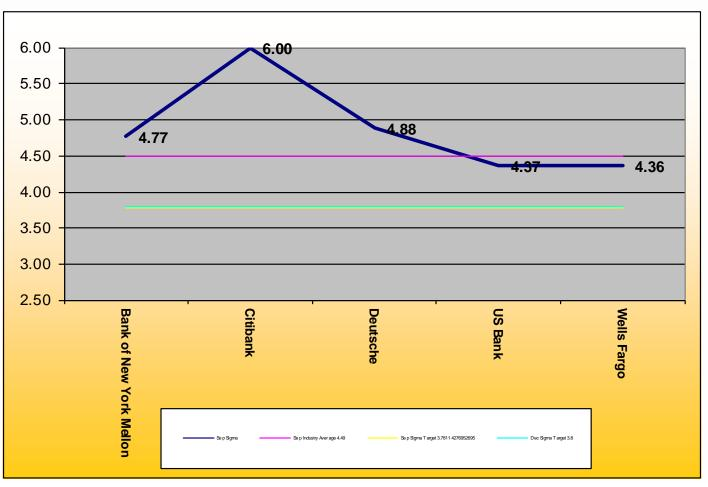
	>365		>180		180-120		119-90		<90	
Agent	# of Revisions	% of Agents Total Revisions								
Bank of New York	0	0.00%	0	0.00%	0	0.00%	0	0.00%	29	100.00%
Citibank	0	0.00%	0	0.00%	0	0.00%	0	0.00%	3	100.00%
Deutsche Bank	0	0.00%	0	0.00%	0	0.00%	0	0.00%	12	100.00%
US Bank	0	0.00%	0	0.00%	0	0.00%	0	0.00%	98	100.00%
Wells Fargo	0	0.00%	0	0.00%	0	0.00%	0	0.00%	21	100.00%
Total	0	0.00%	0	0.00%	0	0.00%	0	0.00%	163	100.00%

^{**}DTC is only processing debits that are <90 days and credit revisions <365

Monthly Sigma Versus Targets

Conforming Structured Securities - Payable 15/25

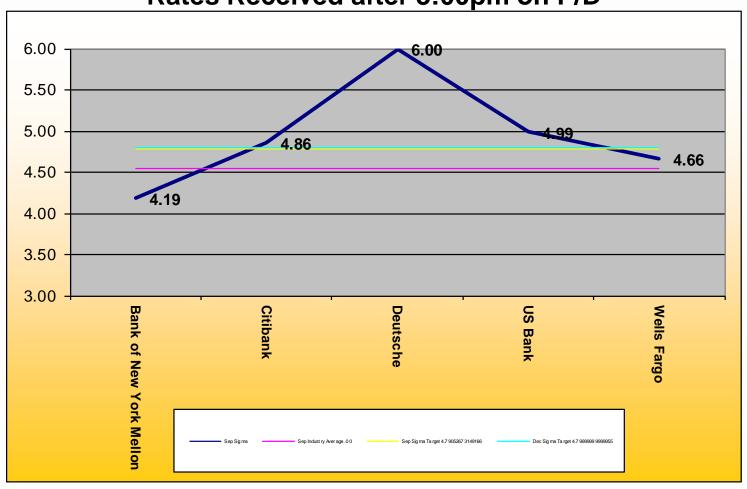
Open rates at COB on P/D-1



Monthly Sigma Versus Targets

All Structured Securities – Payable 15/25

Rates Received after 3:00pm on P/D



Monthly Sigma Versus Targets

All Structured Securities – Amended Rates

As a percentage of Total Rates

