
DTCC

AGENT REPORT CARD



Agent Report Card

This report highlights the performance of the top agents responsible for the processing of CMO/ABS securities in two specific areas of concern:

- 1) The unavailability of timely rate information.
- 2) Inaccurate rate information that requires amendment and therefore post payable date adjustments to DTCC's Clients.

The impact of each agent on last month's performance is reflected in bar charts showing "late/amended" information.

In addition, the top three agents with the best record in each category have been highlighted in <u>Green</u>.

Agent Report Card - Rankings

Agent Report Card

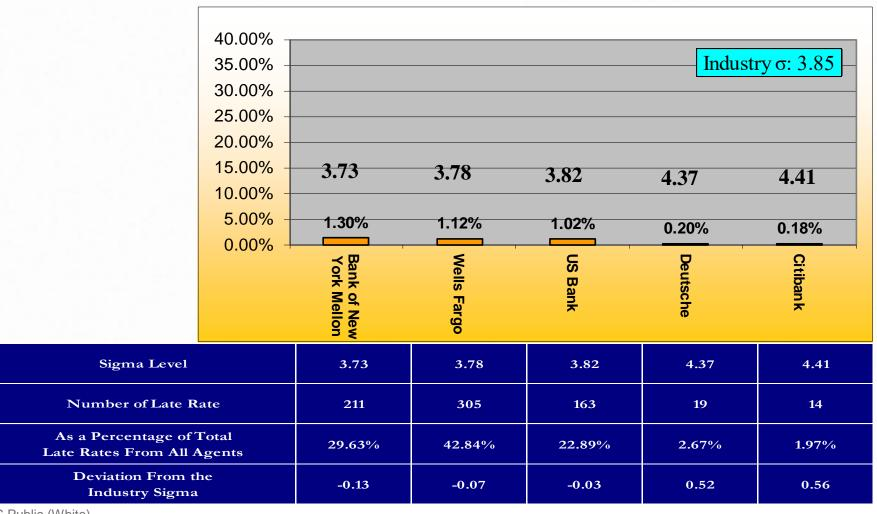
Rankings based on a percentage of an agent's total rates

(Best three in each category highlighted in green)

	Rates Open at COB P/D - 1	Late Rates after 3:00 pm Cut-off on P/D	Amended Announcements	Amended Announcements 30 Days + after P/D
Bank of New York Mellon	4	5	3	1
Citibank	1	2	2	2
Deutsche Bank	2	1	1	3
US Bank	5	3	5	4
Wells Fargo	3	4	4	5

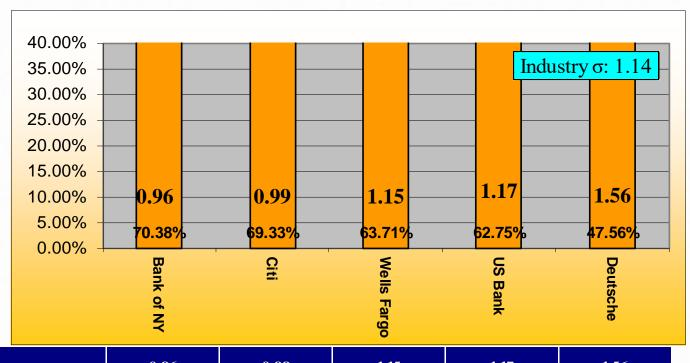
Conforming Late Rates CMO/ABS Payable on the 15th and 25th

Rates open at COB on P/D –1 As a percentage of an agent's total rates



Conforming Late Rates CMO/ABS All Payable Date excluding the 15th and

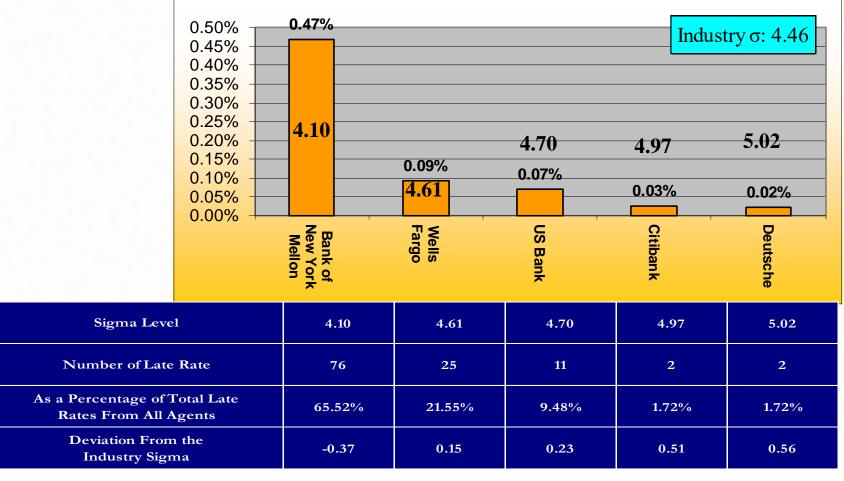
Rates open at COB on P/D –1 As a percentage of an agent's total rates



Sigma Level	0.96	0.99	1.15	1.17	1.56
Number of Late Rate	366	52	1,157	219	78
As a Percentage of Total Late Rates From All Agents	19.55%	2.78%	61.81%	11.70%	4.17%
Deviation From the Industry Sigma	-0.18	-0.15	0.01	0.03	0.42

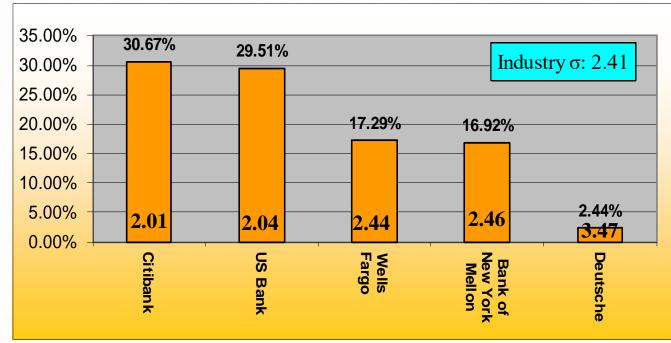
All Late Rates CMO/ABS Payable on the 15th and the 25th

After 3:00 p.m. EST on payable date and subsequent days As a percentage of an agent's total Rates



All Late Rates CMO/ABS Excluding Payable on the 15th and the

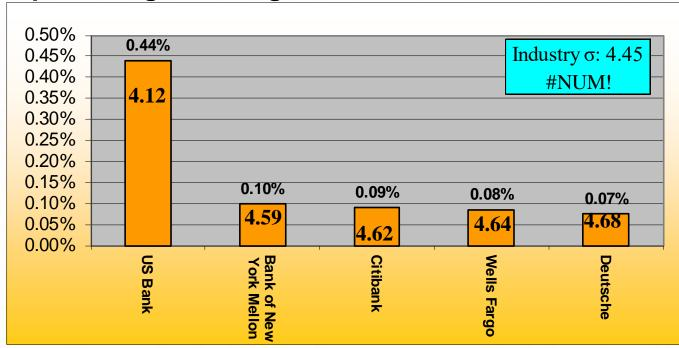
After 3:00 p.m. EST on payable date and subsequent days As a percentage of an agent's total Rates



Sigma Level	2.01	2.04	2.44	2.46	3.47
Number of Late Rate	23	103	314	88	4
As a Percentage of Total Late Rates From All Agents	4.32%	19.36%	59.02%	16.54%	0.75%
Deviation From the Industry Sigma	-0.40	-0.37	0.03	0.05	1.06

All Amended Rates CMO/ABS

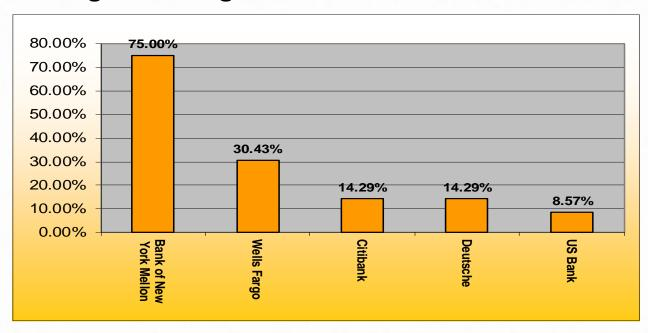
As a percentage of an agent's total rates



Sigma Level	4.12	4.59	4.62	4.64	4.68
Number of Amended Rates	70	16	7	23	7
As a Percentage of Total Amended Rates From All Agents	56.91%	13.01%	5.69%	18.70%	5.69%
Deviation From	-0.33	0.15	0.17	0.19	0.23

All Amended Rates CMO/ABS

30 days+ after payable date As a percentage of an agent's total amended rates

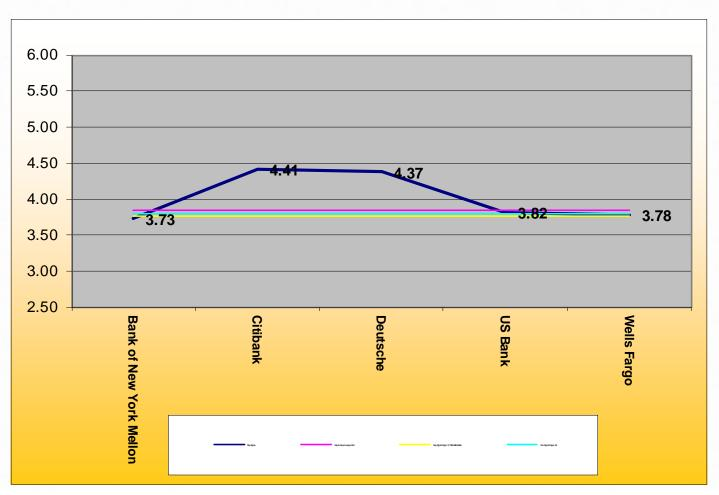


Number of Amended Rates 30 Days +	12	7	1	1	6
As a Percentage of Total Amended Rates From All Agents	44.44%	25.93%	3.70%	3.70%	22.22%

Monthly Sigma Versus Targets

Conforming Structured Securities - Payable 15/25

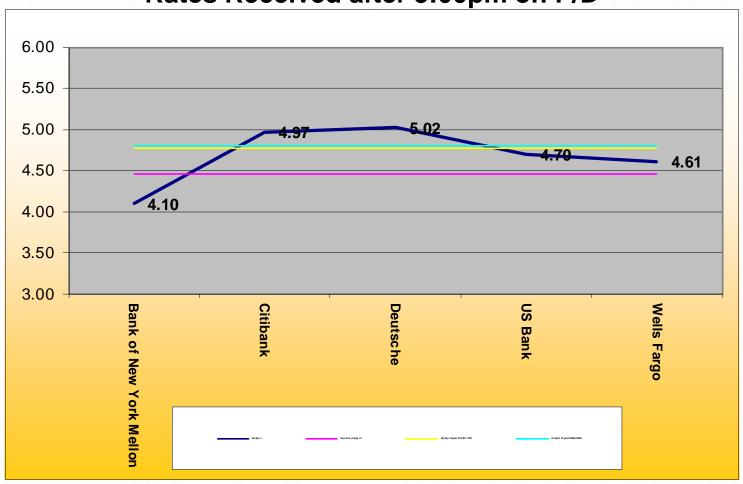
Open rates at COB on P/D-1



Monthly Sigma Versus Targets

All Structured Securities – Payable 15/25





Monthly Sigma Versus Targets

All Structured Securities – Amended Rates

As a percentage of Total Rates

