#### DTCC

### **AGENT REPORT CARD**

DTCC Public (White)

November 2020

### **Agent Report Card**

This report highlights the performance of the top agents responsible for the processing of CMO/ABS securities in two specific areas of concern:

- 1) The unavailability of timely rate information.
- 2) Inaccurate rate information that requires amendment and therefore post payable date adjustments to DTCC's Clients.

The impact of each agent on last month's performance is reflected in bar charts showing "late/amended" information.

In addition, the top three agents with the best record in each category have been highlighted in <u>Green</u>.

### **Agent Report Card - Rankings**

#### **Agent Report Card**

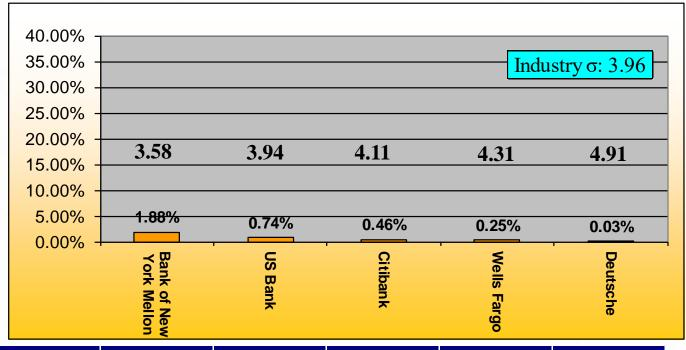
Rankings based on a percentage of an agent's total rates

(Best three in each category highlighted in green)

	Ì	geryengen	,	Amended	
	Rates Open at COB	Late Rates after 3:00	Amended	Announcements 30	
	P/D - 1	pm Cut-off on P/D	Announcements	Days + after P/D	
Bank of New York Mellon	5	4	2	2	
Citibank	1	2	2	3	
Deutsche Bank	2	1	1	1	
US Bank	4	3	5	5	
Wells Fargo	3	5	4	4	

# Conforming Late Rates CMO/ABS Payable on the 15th and 25th

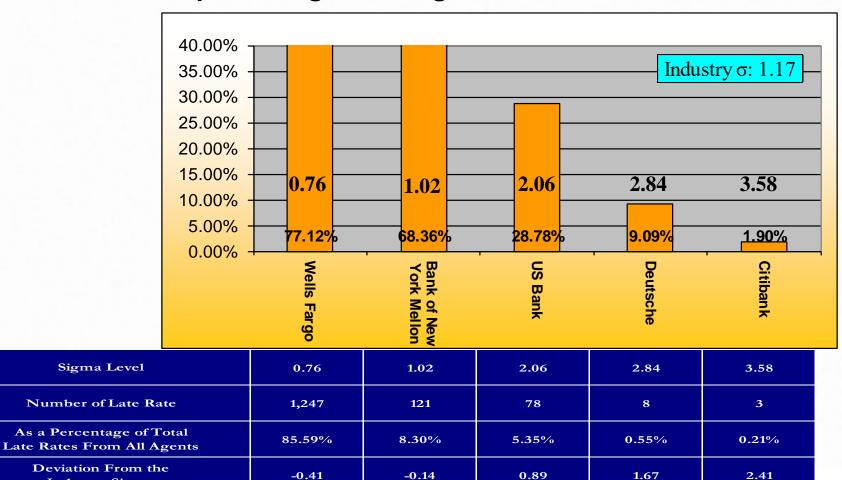
## Rates open at COB on P/D –1 As a percentage of an agent's total rates



Sigma Level	3.58	3.94	4.11	4.31	4.91
Number of Late Rate	306	120	32	68	3
As a Percentage of Total Late Rates From All Agents	57.84%	22.68%	6.05%	12.85%	0.57%
Deviation From the Industry Sigma	-0.38	-0.02	0.15	0.35	0.95

## **Conforming Late Rates CMO/ABS All Payable Date excluding the 15th and**

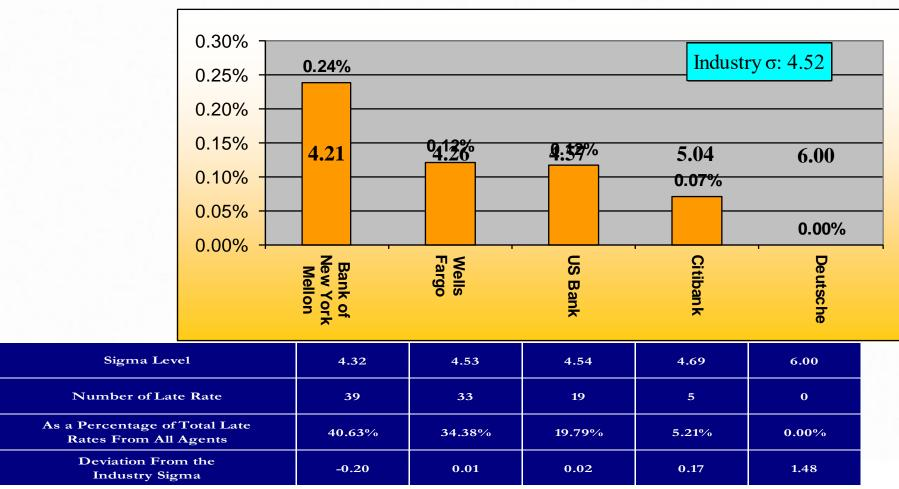
## Rates open at COB on P/D –1 As a percentage of an agent's total rates



**Industry Sigma** 

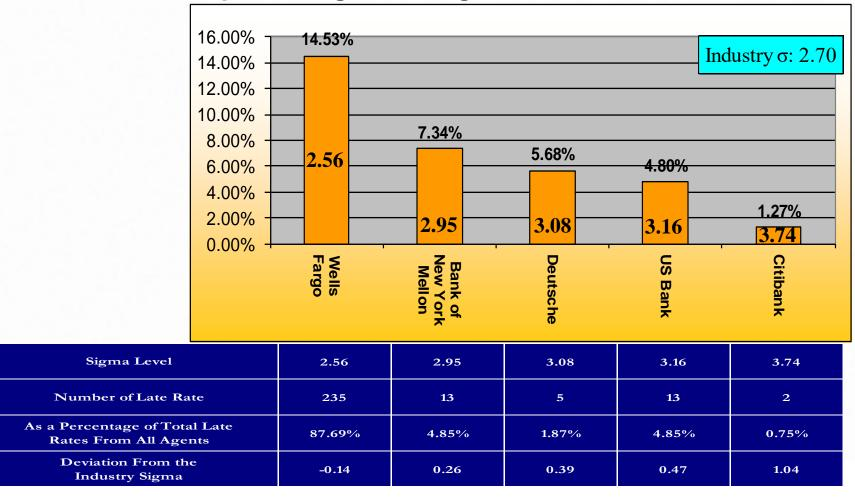
# All Late Rates CMO/ABS Payable on the 15th and the 25th

## After 3:00 p.m. EST on payable date and subsequent days As a percentage of an agent's total Rates



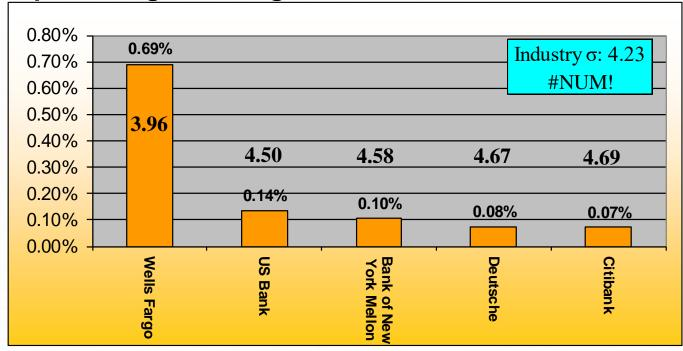
# All Late Rates CMO/ABS Excluding Payable on the 15th and the

## After 3:00 p.m. EST on payable date and subsequent days As a percentage of an agent's total Rates



# All Amended Rates CMO/ABS

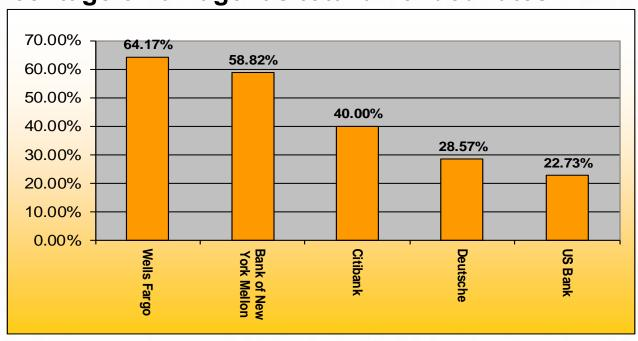
#### As a percentage of an agent's total rates



Sigma Level	3.96	4.50	4.58	4.67	4.69
Number of Amended Rates	187	22	17	7	5
As a Percentage of Total Amended Rates From All Agents	78.57%	9.24%	7.14%	2.94%	2.10%
Deviation From	-0.27	0.27	0.34	0.44	0.46

# All Amended Rates CMO/ABS

### 30 days+ after payable date As a percentage of an agent's total amended rates

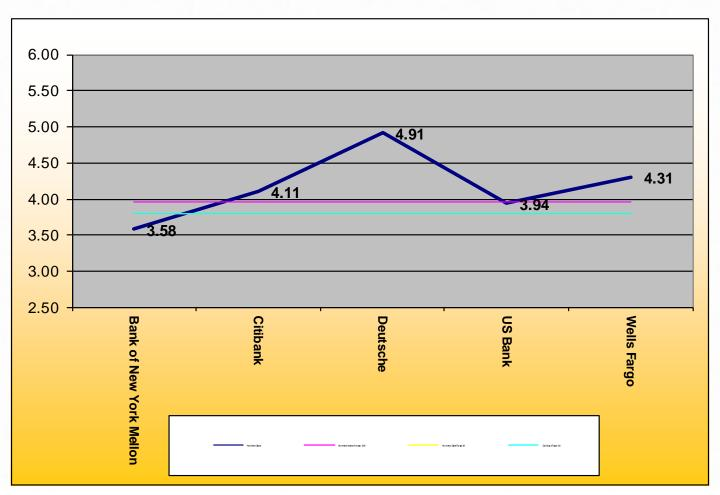


Number of Amended Rates 30 Days +	120	10	2	2	5
As a Percentage of Total Amended Rates From All Agents	86.33%	7.19%	1.44%	1.44%	3.60%

### **Monthly Sigma Versus Targets**

**Conforming Structured Securities - Payable 15/25** 

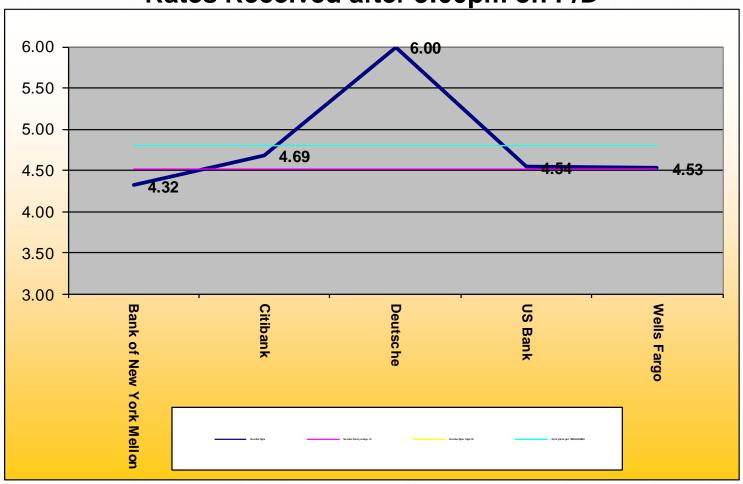
#### Open rates at COB on P/D-1



### **Monthly Sigma Versus Targets**

### All Structured Securities – Payable 15/25





### **Monthly Sigma Versus Targets**

#### All Structured Securities – Amended Rates

#### As a percentage of Total Rates

