

AGENT REPORT CARD



Agent Report Card

This report highlights the performance of the top agents responsible for the processing of CMO/ABS securities in two specific areas of concern:

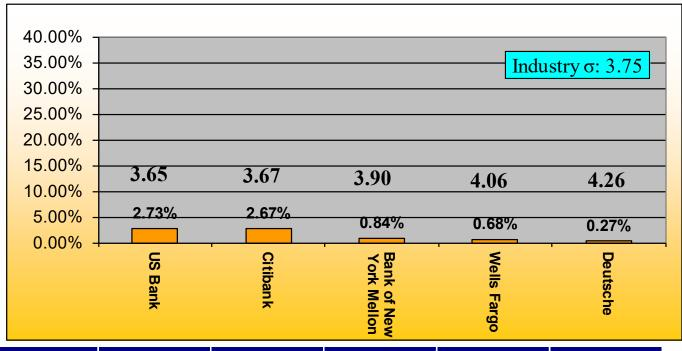
- 1) The unavailability of timely rate information.
- 2) Inaccurate rate information that requires amendment and therefore post payable date adjustments to DTCC's Clients.

The impact of each agent on last month's performance is reflected in bar charts showing "late/amended" information.

In addition, the top three agents with the best record in each category have been highlighted in <u>Green</u>.

Conforming Late Rates CMO/ABS Payable on the 15th and 25th

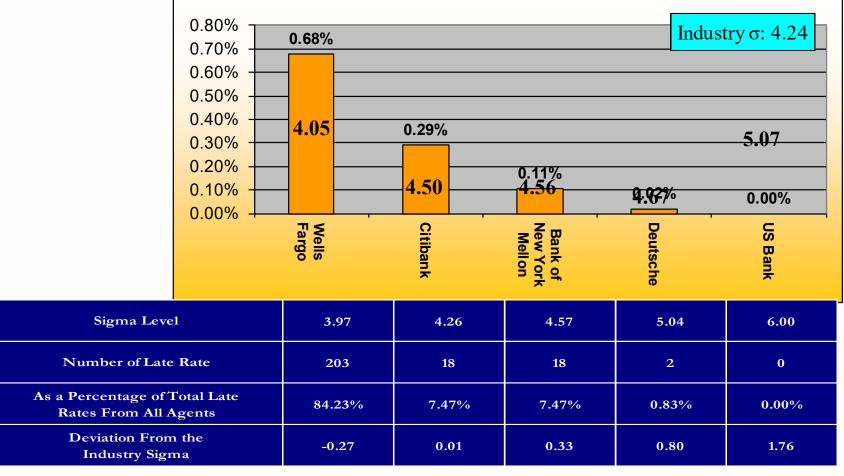
Rates open at COB on P/D –1 As a percentage of an agent's total rates



Sigma Level	3.42	3.43	3.89	3.97	4.28
Number of Late Rate	437	165	141	203	27
As a Percentage of Total Late Rates From All Agents	44.91%	16.96%	14.49%	20.86%	2.77%
Deviation From the Industry Sigma	-0.33	-0.32	0.15	0.22	0.54

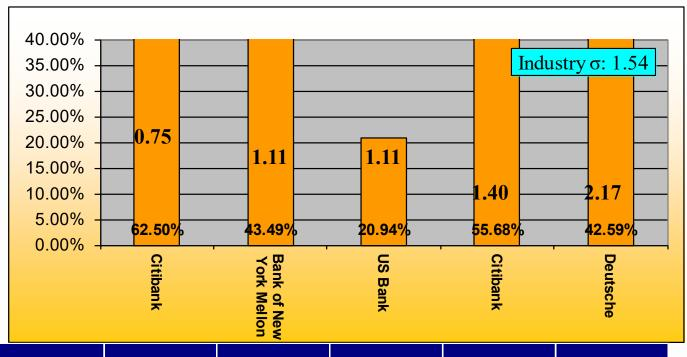
All Late Rates CMO/ABS Payable on the 15th and the 25th

After 3:00 p.m. EST on payable date and subsequent days As a percentage of an agent's total Rates



Conforming Late Rates CMO/ABS All Payable Date excluding the 15th and

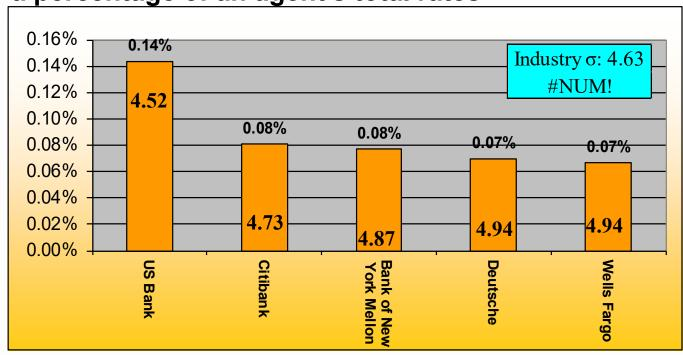
Rates open at COB on P/D –1 As a percentage of an agent's total rates



Sigma Level	1.18	1.36	1.66	1.69	2.31
Number of Late Rate	1,200	49	371	112	169
As a Percentage of Total Late Rates From All Agents	63.12%	2.58%	19.52%	5.89%	8.89%
Deviation From the Industry Sigma	-0.36	-0.18	0.12	0.15	0.77

All Amended Rates CMO/ABS

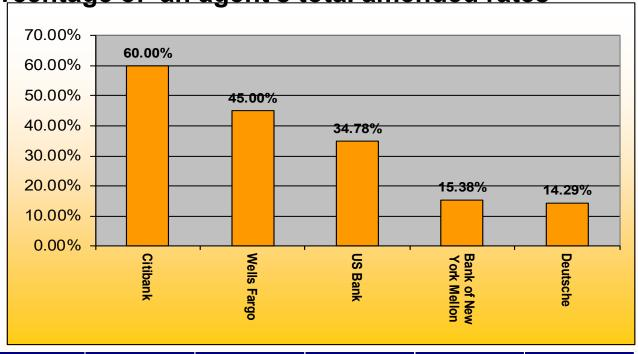
As a percentage of an agent's total rates



Sigma Level	4.48	4.65	4.67	4.69	4.71
Number of Amended Rates	23	5	13	7	20
As a Percentage of Total Amended Rates From All Agents	33.82%	7.35%	19.12%	10.29%	29.41%
Deviation From	-0.15	0.02	0.03	0.06	0.07

All Amended Rates CMO/ABS

30 days+ after payable date
As a percentage of an agent's total amended rates

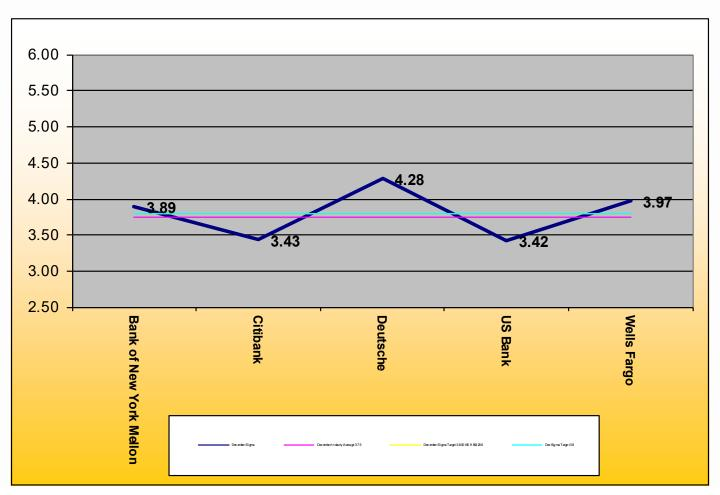


Number of Amended Rates 30 Days +	3	9	8	2	1
As a Percentage of Total Amended Rates From All Agents	13.04%	39.13%	34.78%	8.70%	4.35%

Monthly Sigma Versus Targets

Conforming Structured Securities - Payable 15/25

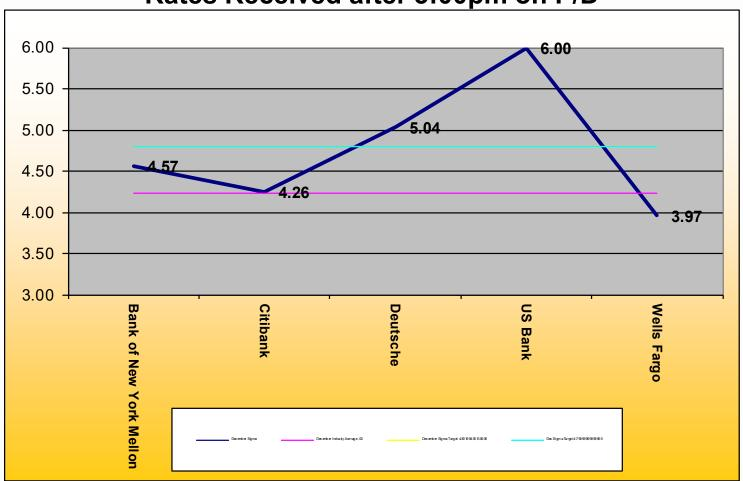
Open rates at COB on P/D-1



Monthly Sigma Versus Targets

All Structured Securities – Payable 15/25





Monthly Sigma Versus Targets

All Structured Securities – Amended Rates

As a percentage of Total Rates

